# Silicon photomultiplier as a detector of Cherenkov photons

S. Korpar a,b, H. Chagani a, R. Dolenec a, P. Križan a,c, R. Pestotnik a, A. Stanovnik a,c, I. Adachi d, T. Iijima e

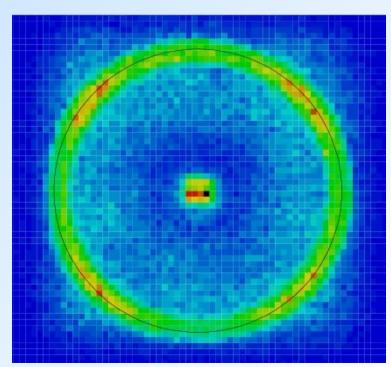
> <sup>a</sup> J. Stefan Institute, <sup>b</sup> University of Maribor, <sup>c</sup> University of Ljubljana, <sup>d</sup> KEK, <sup>e</sup> Nagoya University

> > October 19 - 25, 2008NSS 2008, Dresden

> > > (slide 1)

### **Outline:**

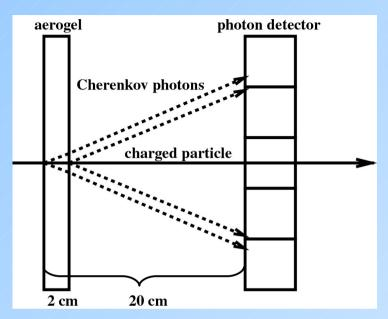
- Aerogel RICH for Super Belle
- SiPM RICH
- Beam test set-up and results
- Summary






## RICH for Super Belle forward PID

## Selected type: proximity focusing aerogel RICH



- n ~ 1.05 ( $\vartheta_{\rm C}(\pi)$  = 308 mrad and  $\Delta \vartheta_{\rm C}(\pi,{\rm K})$  = 23 mrad @ 4 GeV/c)
- limited space distance from aerogel
  entrance window to photon detector ~ 200 mm
- operation in magnetic field 1.5 T
- photon detector candidates: HAPD, MCP-PMT, SiPM

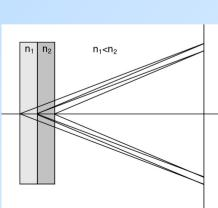
Tests with 4x4 array of flat panel PMTs and 2cm+2cm focusing aerogel radiator:

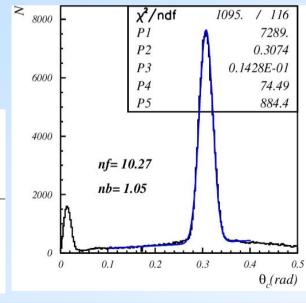


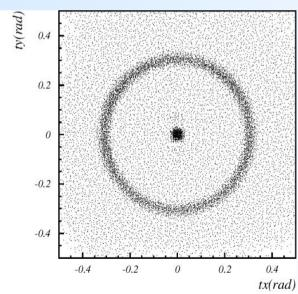
•  $\sigma_{\text{single}}$ = 14 mrad

•  $\sigma_{\text{track}}$ = 4.6 mrad

5σ at 4GeV/c







## SiPM characteristics

- works in magnetic field
- low operation voltage ~ (10-100)V
- peak PDE (= QE x  $\varepsilon_{geiger}$  x  $\varepsilon_{geo}$ ) up to

65% (@400nm - Hamamatsu data sheet)

- gain ~ 10<sup>6</sup>
- time resolution ~ 100-200 ps
- dark counts ~ few 100kHz/mm²
- radiation damage (p,n)

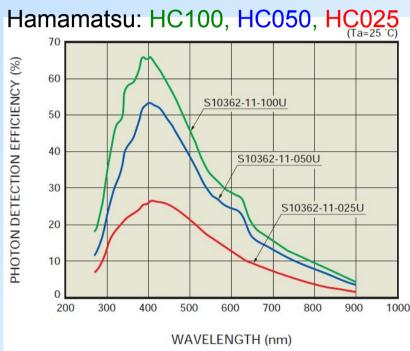
Can such a device be used in a RICH?

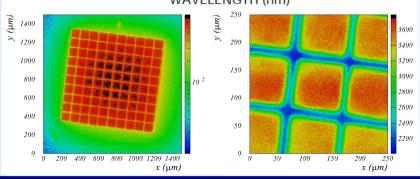
- detection of single photons
- linearity is not needed
- HC100 is preferred due to higher efficiency

First successful tests with cosmic rays NIM A594 (2008) 13









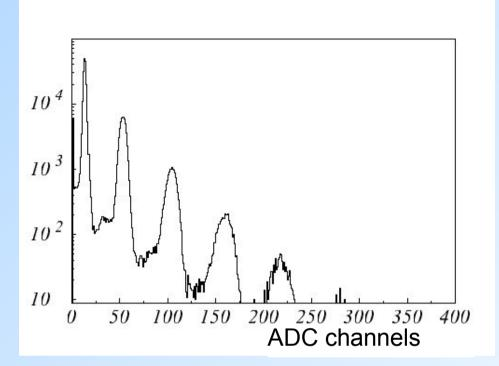
## SiPM characteristics 2

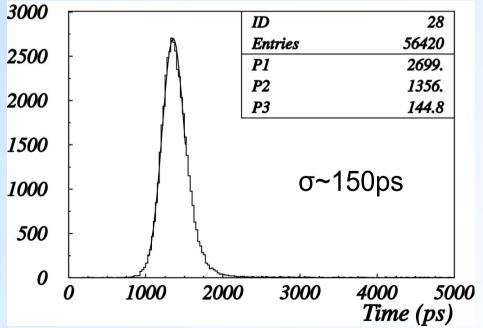
### Typical pulse height distribution:

- signal is well separated from pedestal level
- single photon pulses are the same as dark current pulses

## Typical timing distribution:

 narrow time window can be used to separate Cherenkov photons from dark current pulses

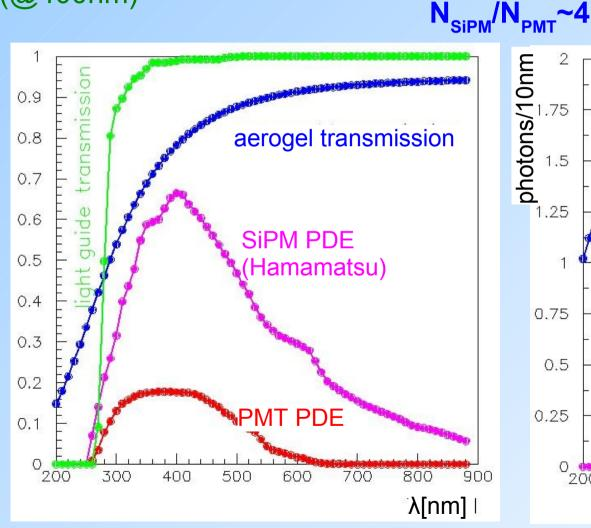


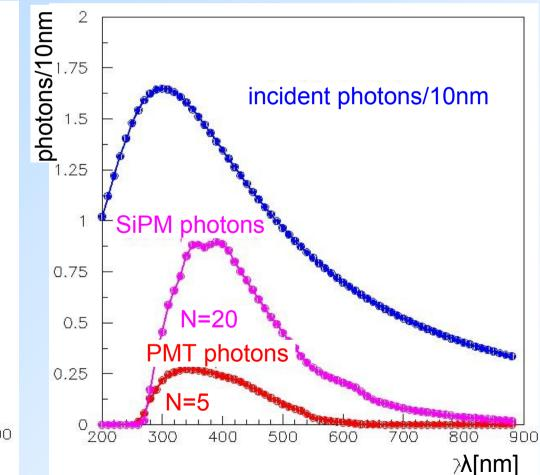


## Expected number of photons

Expected number of photons for aerogel RICH (beam test prototype):

- multianode PMTs (peak QE ~ 25%, collection eff. ~ 70%) or MPPCs (HC100)
- aerogel radiator: thickness 1 cm, n = 1.03 and transmission length 2.5 cm (@400nm)





## Signal to noise

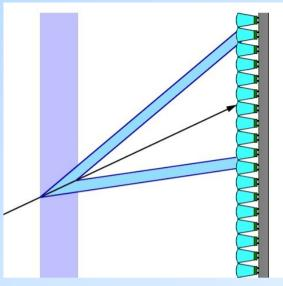
Expected number of background hits depends on:

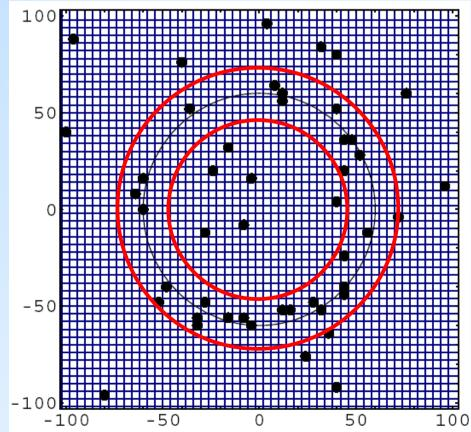
- ring area ~ 2000 mm<sup>2</sup>
- dark count rate ~ 600kHz/mm²
- coincidence window ~ 5ns

$$N_{dark} \sim 6 \rightarrow N_{ph}/N_{dark} \sim 3.3$$

### Ratio can be increased by:

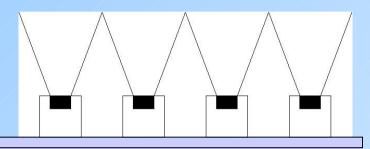
- smaller ring image area
- narrower time window
- use of light collection system (light guides) to increase effective area of the sensor




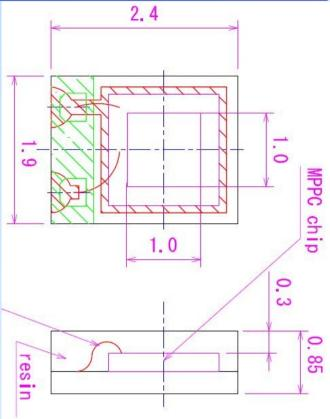


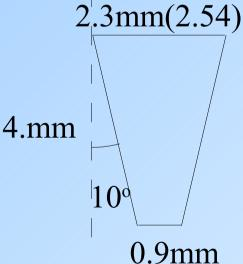
## 8x8 array of SMD-MPPCs

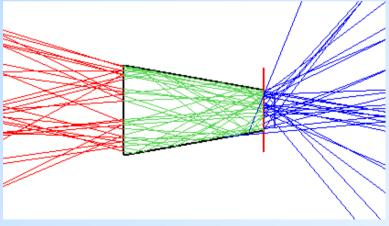
Detector module with 8x8 array of SMD MPPCs at 2.54 mm pitch













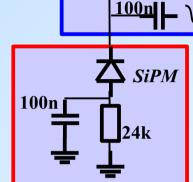
Light guides were machined from plastic (HERA-B lens material).



## MPPC module

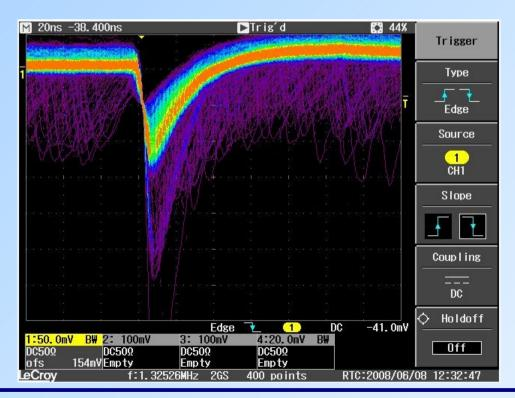
- main board with dividers, bias and signal connectors
- piggy back board with MPPCs (8x8 array of HC100 in SMD package; background ~ 400kHz/MPPC)
- light guides
- 16 electronics channels (4x4) 4 MPPCs connected to single channel






1k-20k


O+73V






# MPPC module 2


• pad size 5.08 mm, 4 mm2 active (15.5% w/o LG)






## Beam test setup

- 2 MWPCs for tracking and scintillator for timing
- MPPC array w/o or w/ light guide mounted on 3D stage
- aerogel n=1.03, d=10mm (distance 130mm)
- hits detected by multi-hit TDC
- +120 GeV/c pions, beam size ~1cm<sup>2</sup>

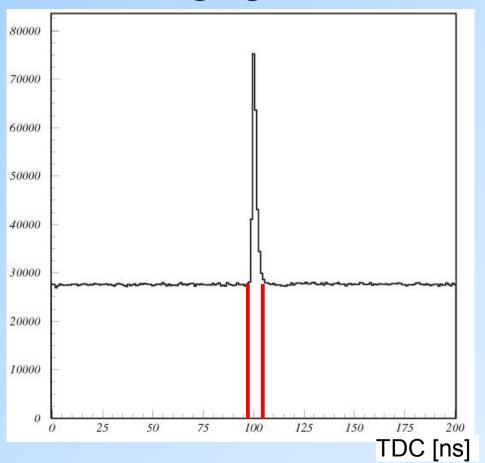




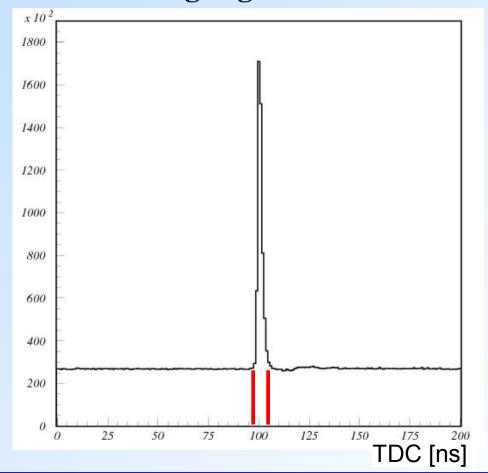
### TDC distributions of MPPC hits for all events

- total noise rate ~ 35MHz (~600kHz/MPPC)
- hits in the time window of 5ns around the peak are selected for Cherenkov angle analysis

### w/o light guides

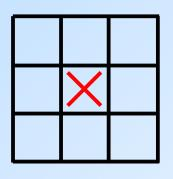


### w/ light guides

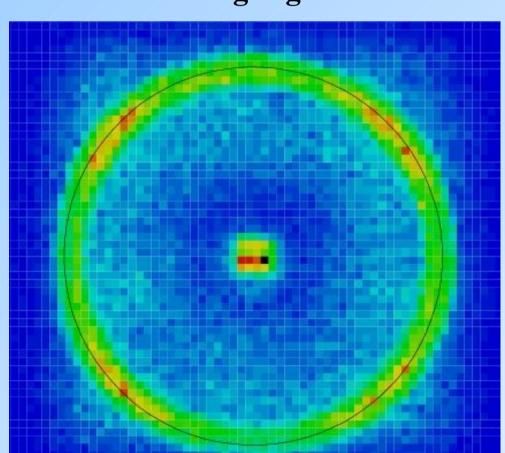


## Ring images

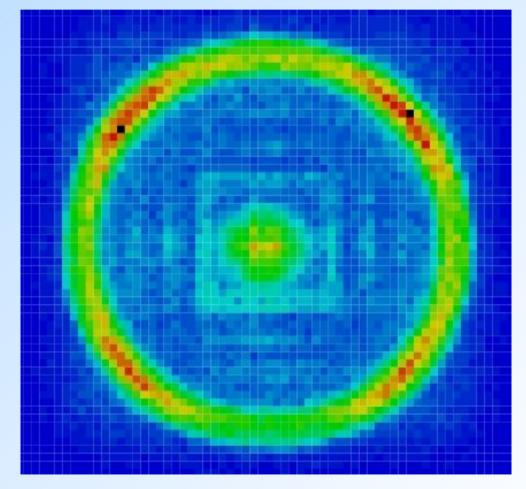
- module was moved to 9 positions to cover the ring area
- these plots show only superposition of 8 positions (central position is not included)

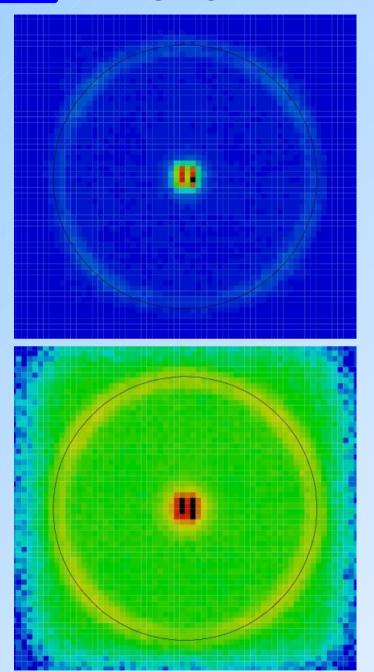


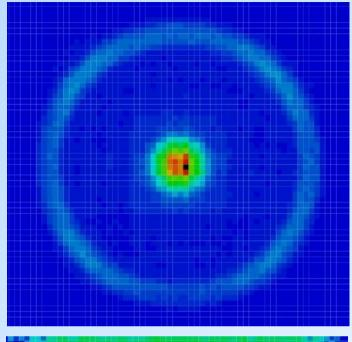
w/o light guides

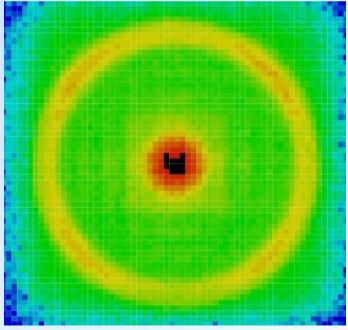


w/ light guides



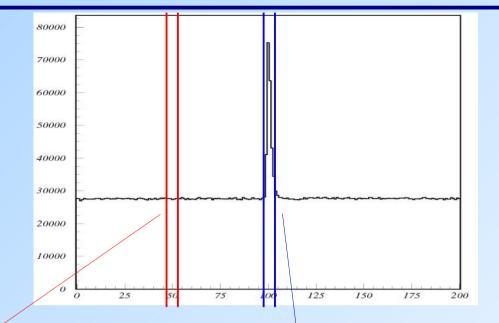


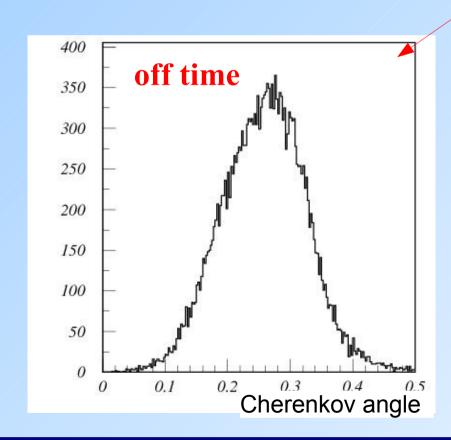


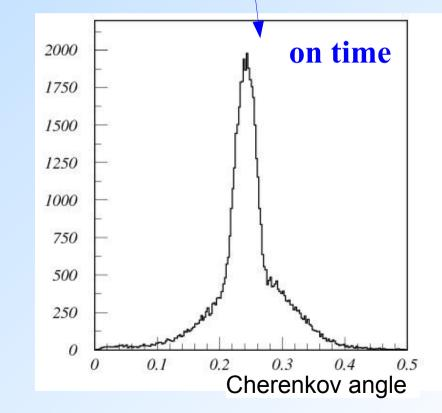


# Cherenkov angle distributions

 background from SiPM noise hits is obtained from sideband in TDC distribution

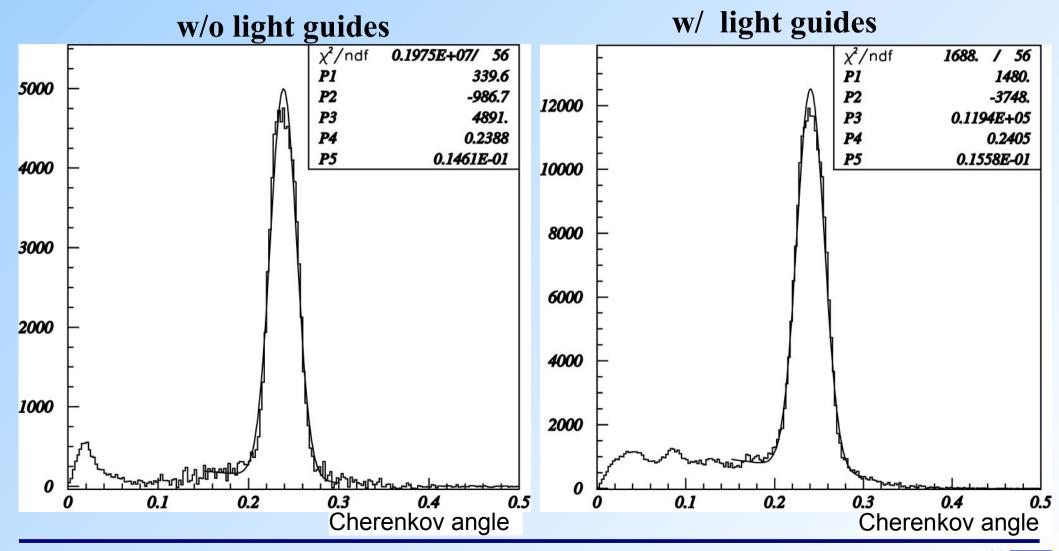






## Cherenkov angle distributions

- background subtracted distributions
- ratio of detected photons w/ and w/o: ~ 2.3
- resolution within expectations (14.5mrad)



## Number of photons

Expected number of photons is ~3/full ring, this includes:

- Hamamatsu PDE
- aerogel: 1cm thickness, n=1.03, 25mm attenuation length
- dead time and double hit loss ~10%

Measured (extrapolated to full ring - acceptance corrected):

- w/o LG ~ 1.6
- w/ LG ~ 3.7

Estimated numbers for aerogel with n=1.05 and thickness of 4cm (~5x) and better quality of light guides (surface polishing: ~2x) are

- w/o LG ~ 8
- w/ LG ~ 37

# Summary

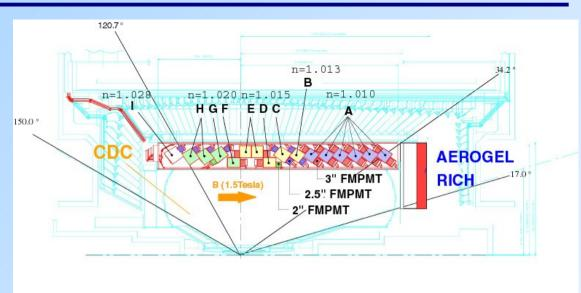
- A photon detector module was constructed using 8x8 array of MPPCs (SMD package) and a light guide array
- A proximity focusing RICH with 1cm aerogel radiator (n=1.03) and the detector module was successfully tested in a test beam at CERN
- The number of detected photons per ring is about half of the expected number obtained using manufacturers PDE
- Efficiency increase with light guides ~ 2.3 (area ratio ~5.5)
- Silicon photomultiplier can be used as a detector of single photons in RICH counters.

## BACKUP SLIDES

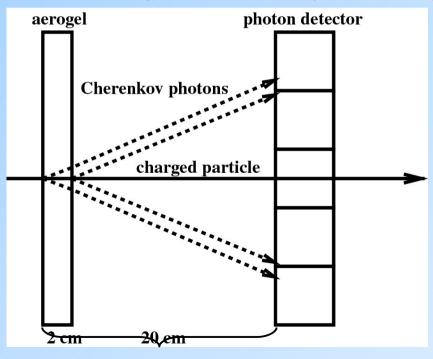
## Belle forward PID upgrade

### Requirements and constraints:

- ~ 5  $\sigma$  K/ $\pi$  separation @ 1-4 GeV/c
- operation in magnetic field 1.5T
- limited available space ~250 mm



### Selected type: proximity focusing aerogel RICH




- n ~ 1.05 (focusing configuration)
- $\vartheta_{\rm C}(\pi)$  = 308 mrad @ 4 GeV/c
- $\vartheta_{c}(\pi)$   $\vartheta_{c}(K)$  = 23 mrad @ 4 GeV/c
- pion threshold 0.44 GeV/c, kaon threshold 1.54 GeV/c
- distance from aerogel entrance window to photon detector 200 mm
- time-of-flight difference (2m from IP):  $t(\pi) t(K) = 180(45)$  ps @ 2(4) GeV/c

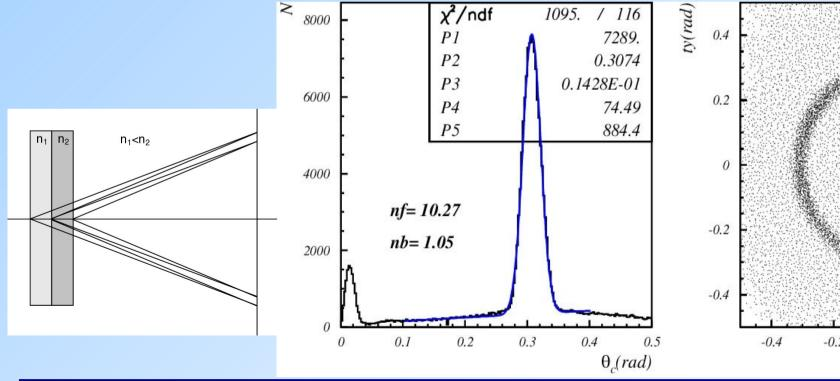
## Beam test with flat-panel PMT array

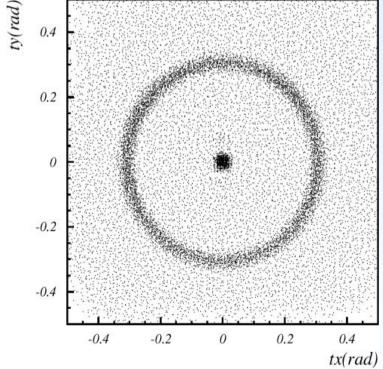
### 2cm+2cm focusing aerogel:

- N<sub>ph.</sub> ~ 10
- σ<sub>single</sub>= 14 mrad
- $\sigma_{\text{track}}$  = 4.6 mrad

5σ at 4GeV/c



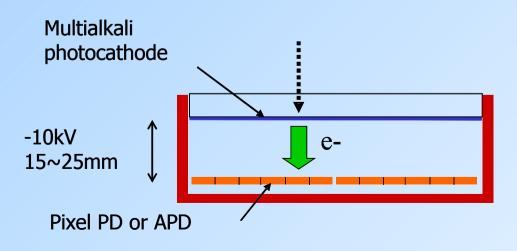





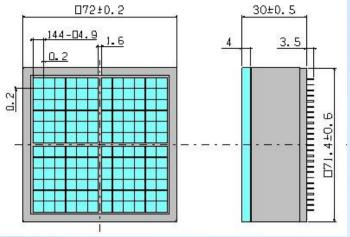
## Photon detector candidate: HAPD

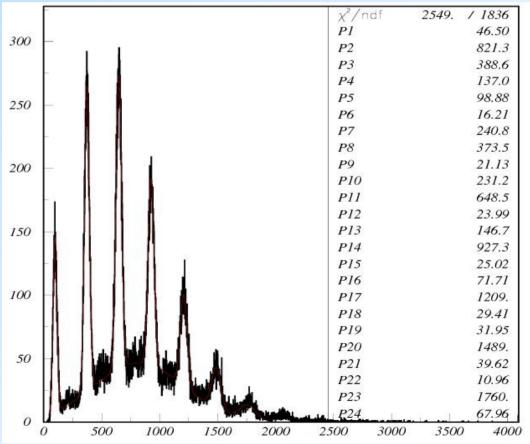
Hybrid avalanche photo diode - proximity focusing configuration:

- 12x12 channels (~5x5 mm²)
- size ~ 74mm x 74mm
- ~ 65% effective area
- total gain ~ 10<sup>4</sup> 10<sup>5</sup>
- detector capacity ~ 80pF
- peak QE ~ 25%
- works in mag. field perpendicular to the entrance window







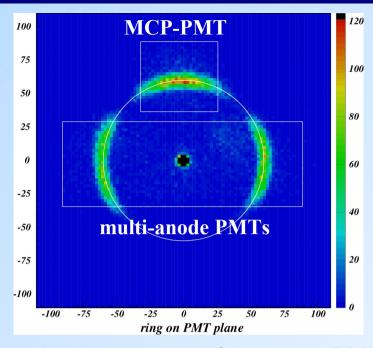


## Photon detector candidate: MCP-PMT

#### BURLE 85011-501 MCP-PMT:

- multi-anode PMT with two MCP steps
- 25 μm pores
- bialkali photocathode
- gain ~ 0.6 x 10<sup>6</sup>
- collection efficiency ~ 60%
- box dimensions ~ 71mm square
- 64(8x8) anode pads
- pitch ~ 6.45mm, gap ~ 0.5mm
- effective area ~ 52%
- excellent timing ~50ps for single ph.



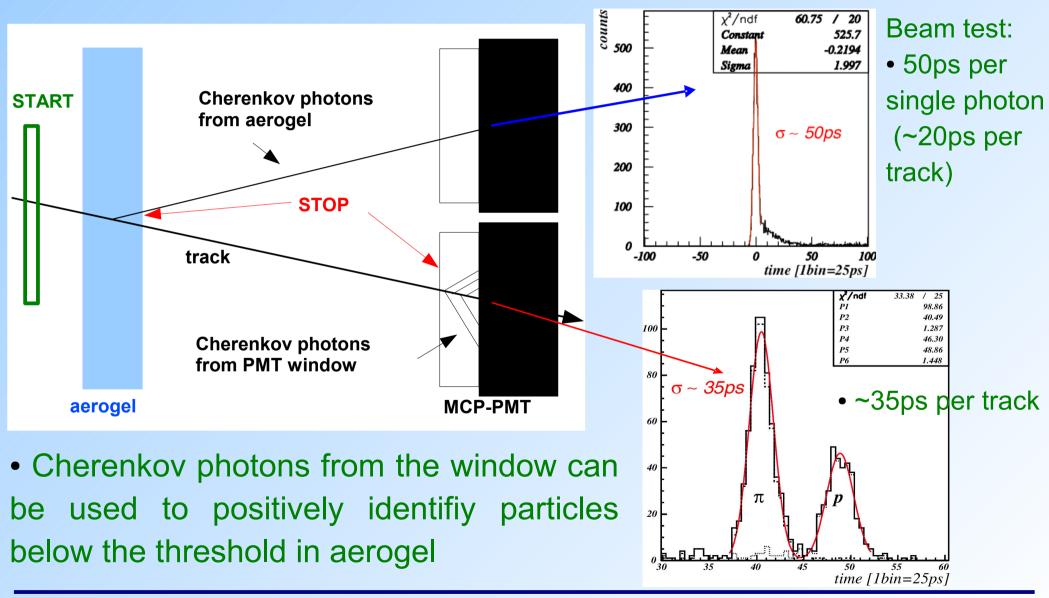


- Tested in combination with multi-anode PMTs
- σ<sub>θ</sub>~13 mrad (single cluster)
- number of clusters per track N ~ 4.5
- σ<sub>θ</sub> ~ 6 mrad (per track)
- •→ ~ 4 σ π/K separation at 4 GeV/c
- 10 μm pores required for 1.5T
- use new package with improved effective area
- aging study should be done



## Additional feature: RICH+TOF

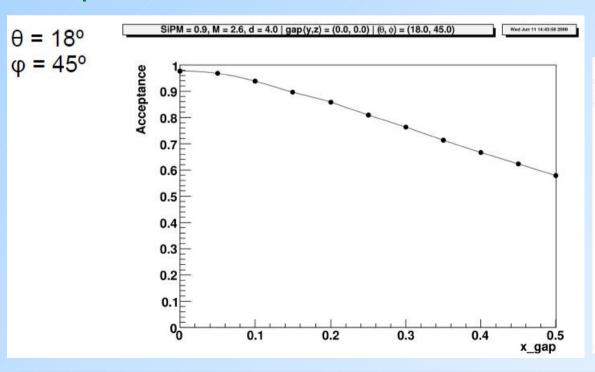
Make use of fast photon detectors: measure time-of-flight with Cherenkov photons from PMT window and aerogel

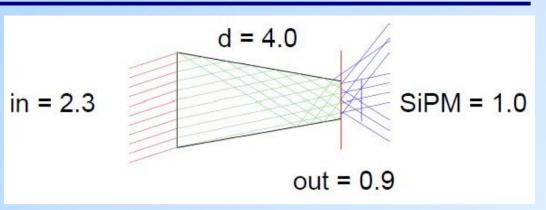


# Light guide simulation

### Simulation includes:

- refraction at LG entrance
- total reflection
- gap between LG exit and SiPM surface Not included:
- absorption
- imperfect surface



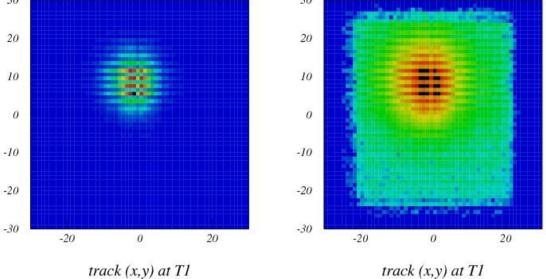


	t=18,p=45			
gap	W	w/o	Α	
48	0.00	97.67	19.03	5.13
	0.05	96.62	19.09	5.06
	0.10	94.11	18.98	4.96
	0.15	89.68	18.77	4.78
	0.20	85.99	18.87	4.56
	0.25	81.06	18.99	4.27
	0.30	76.12	19.1	3.99
	0.35	71.49	18.95	3.77
	0.40	66.85	19	3.52
	0.45	62.44	18.98	3.29
	0.50	58.39	19	3.07

# Beam area T4-H6-B @ CERN

- +120 GeV/c pions
- spills every 42s for ~5s
- beam size ~1cm<sup>2</sup>






beam profile (scale in mm)

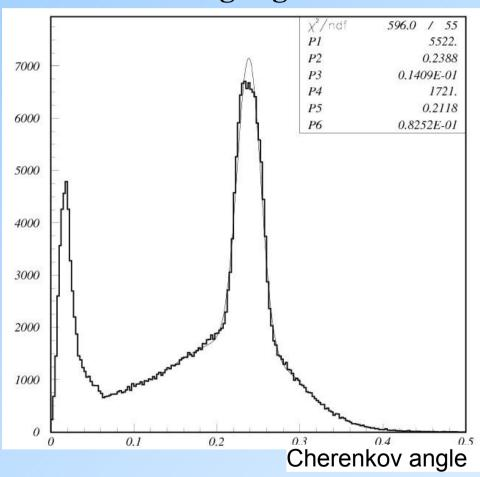


# Beam area T4-H6-B

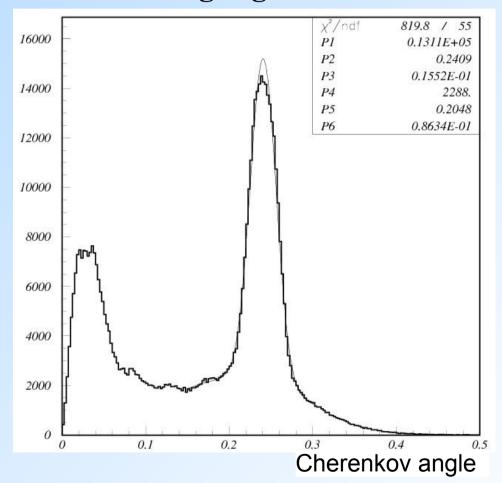


## Cherenkov angle distributions

### w/o light guides



### w/ light guides

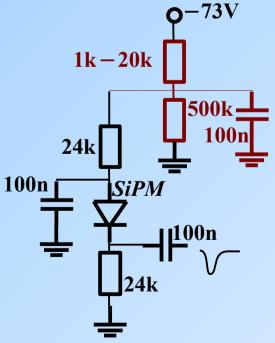



## Cosmic test setup

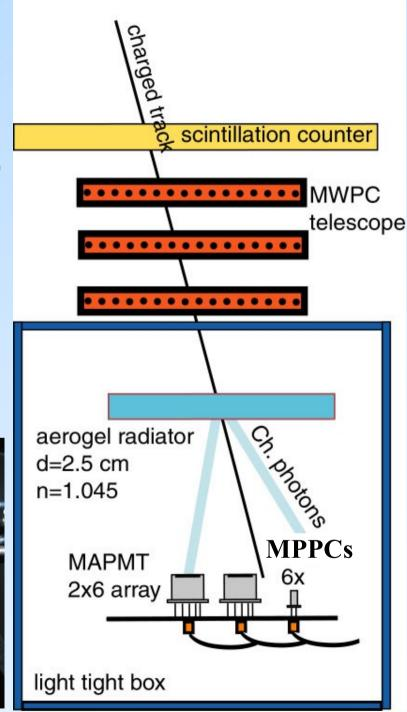
Two configurations of 6 Hamamatsu MPPCs were used:

- (HC100, HC050, HC025)x(metal, ceramic)
- 6 x HC100, metal

All six MPPCs were connected to same supply line using additional dividers:







## SiPM: number of photons

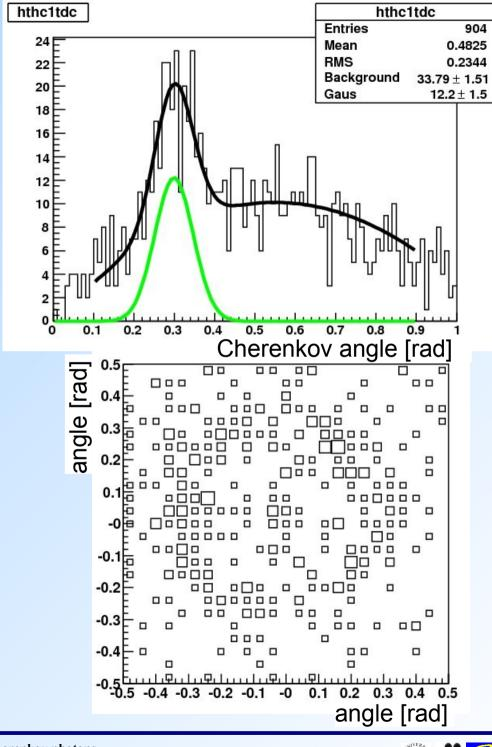
- 43600 tracks
- Cherenkov photons ~ 146
- ~ 0.0033 photons per track
- area ~ 6 mm<sup>2</sup>

### Compare with PMTs:

- Cherenkov photons ~ 22000
- active area ~ 3900 mm²

$$N_{SIPM}/N_{PMT} \times S_{PMT}/S_{SIPM} \sim 4.2$$

→ Per photon detector area SiPMs give 4 x more photons.



## Cherenkov ph. with light guides

### With light guides:

- 38100 tracks
- Cherenkov photons ~ 285
- 0.0072 photons per track

### No light guides:

- 43600 tracks
- Cherenkov photons ~ 146

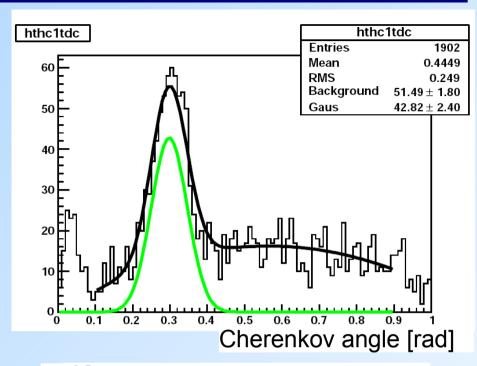
• 0.0033 photons per track

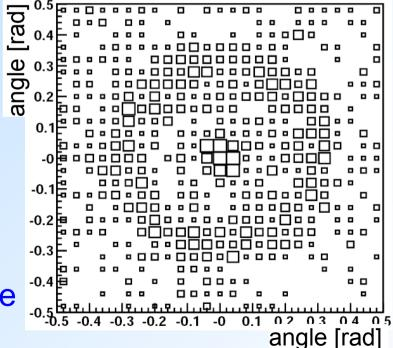
$$N_{w/} / N_{w/o} \sim 2.2$$

~1mm gap

PHOTOSENSITIVE SURFACE

Light guide should be as close as possible to the SiPM surface (now: epoxy layer)



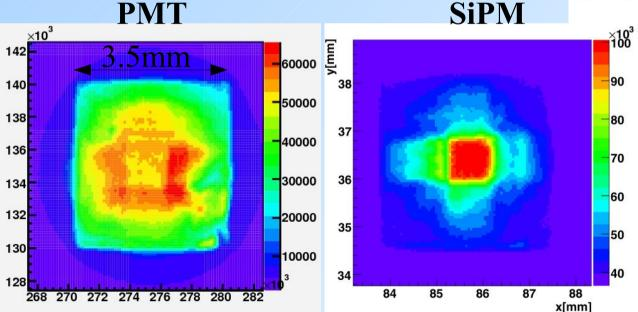


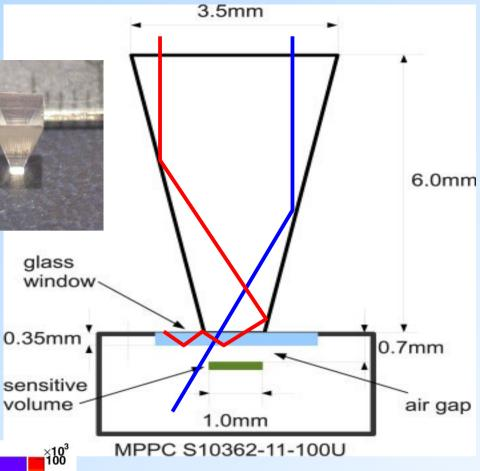
## Light guide 3.5x3.5mm² to 1x1mm²

First attempt to attach light guides to SiPMs.

- area ratio ~ 12
- average efficiency ~ 0.5
  (entrance to exit surface)

• light guide test with pencil beam (400nm, 90°)





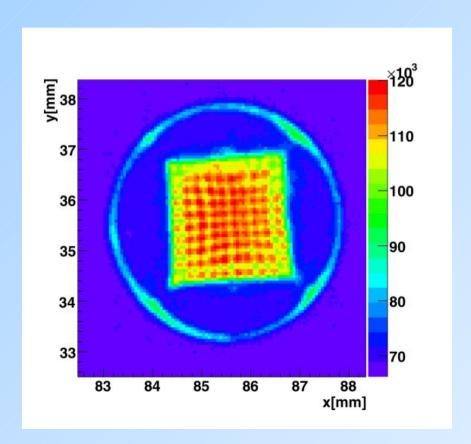


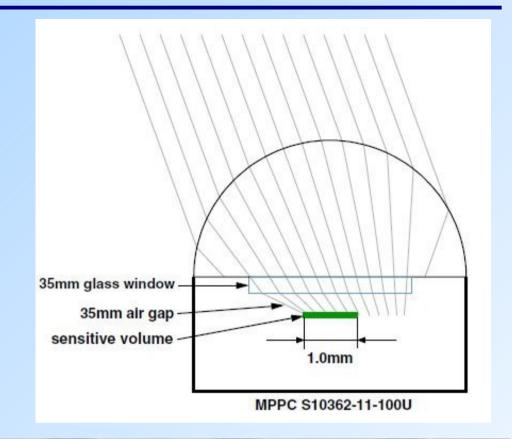


# Cherenkov ph. with light guides

 Spherical light guides give better results with metal package:

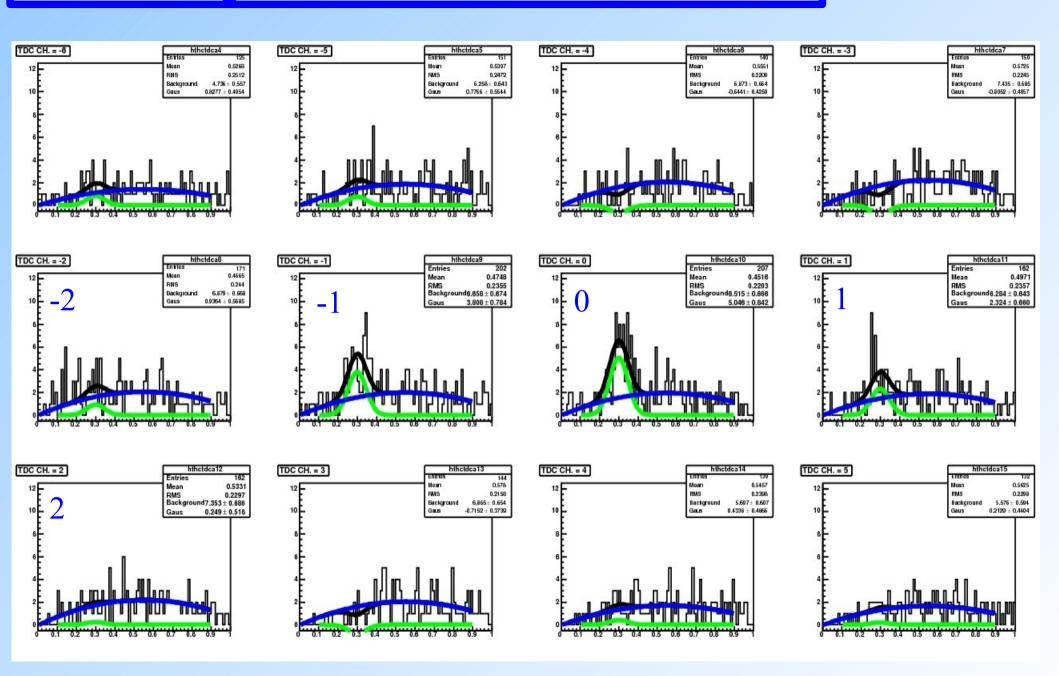
$$N_{\text{w/}} / N_{\text{w/o}} \sim 3.6$$









## Cherenkov angle distributions for 1ns time windows




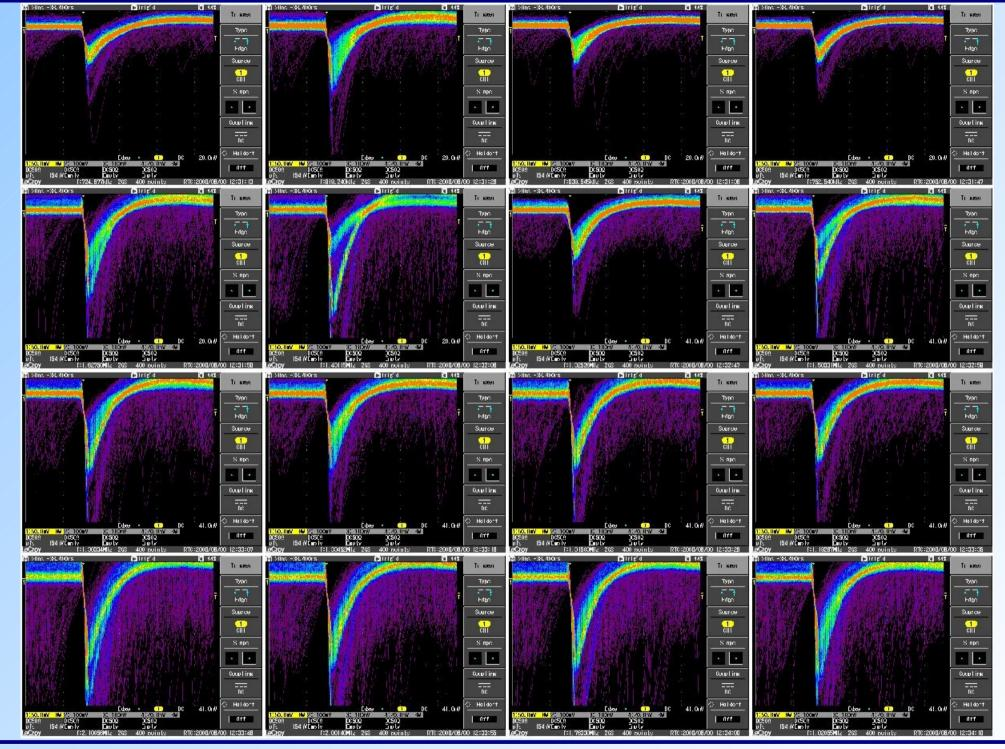
## Beam test setup

- 2 MWPCs for tracking and scintillators for timing
- MPPC array w/o or w/ light guide (pad size ~5.1mm)
- Hamamatsu MCP-PMT (16 channel variant of TOP MCP-PMT, pad size ~ 5.5mm))
- aerogel n=1.045, d=20mm (distance 200mm)
- (Burle 64 channel MCP-PMT not used)









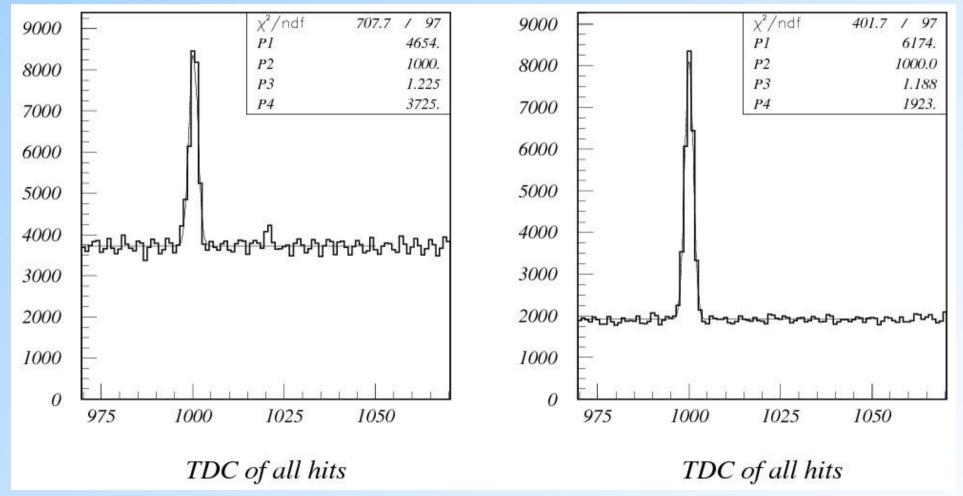
October 19 - 25,2008

NSS 2008, N50-3

### TDC distributions of MPPC hits for all events

- total noise rate ~ 27MHz (~400kHz/MPPC)
- signal to noise improves by factor ~2.6 with light guides

## w/o light guides (~140k events) w/ light guides (~70k events)



# Ring images

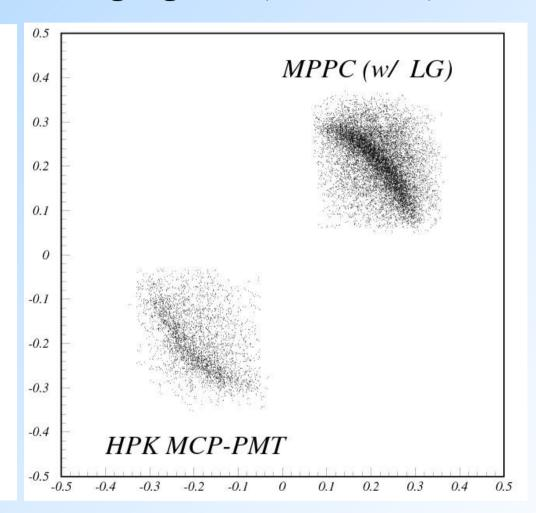
## w/o light guides (~70k events)

# 0.5 MPPC (w/o LG) 0.4 0.3 0.2 0.1-0.1-0.2-0.3

0.1

HPK MCP-PMT

### w/ light guides (~35k events)



-0.4

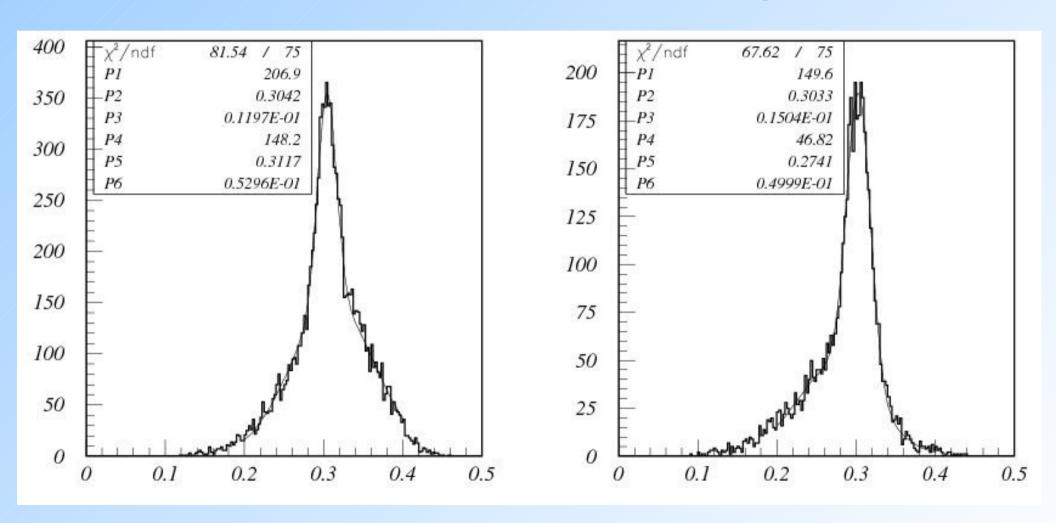
-0.5

## Cherenkov angle distributions - MPPCs w/o LG

ratio of detected photons: ~ 1.1

#### MPPCs w/o LG

#### **MCP-PMT**

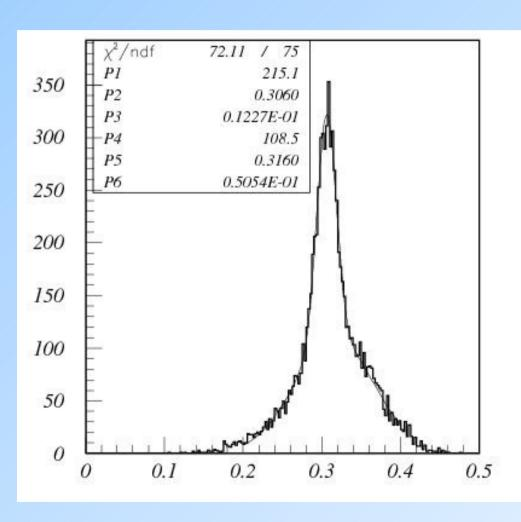


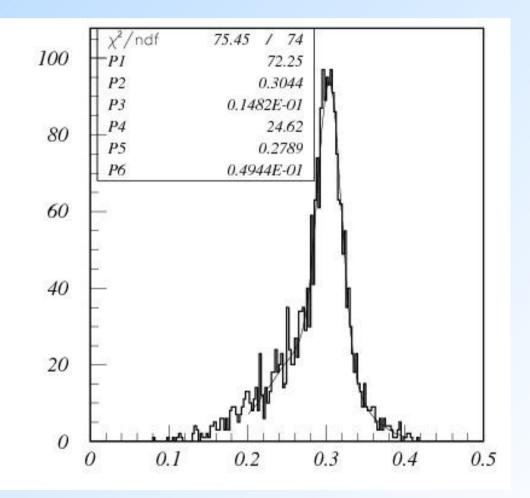
## Cherenkov angle distributions - MPPCs w/ LG

ratio of detected photons: ~ 2.5

### MPPCs w/ LG

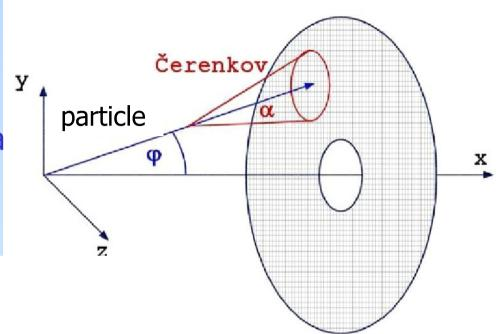
### **MCP-PMT**

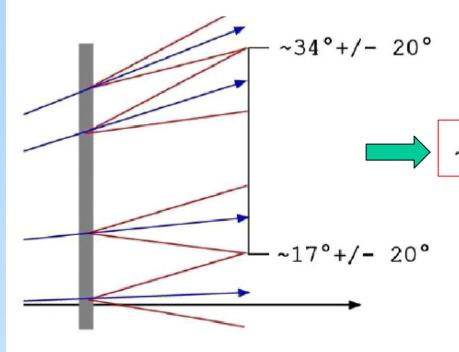




## Light collection: required angular range

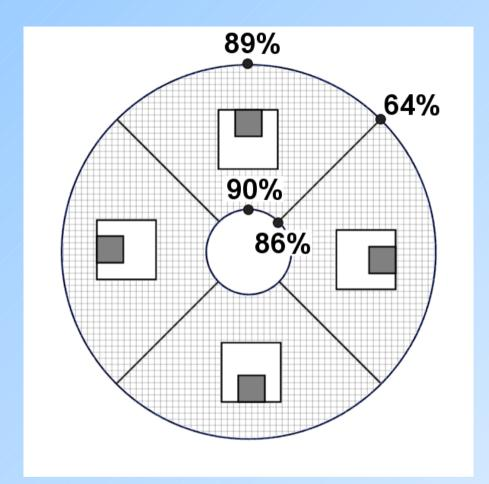
For our application only a limited angular range of incident has to be covered at a given position on the detector



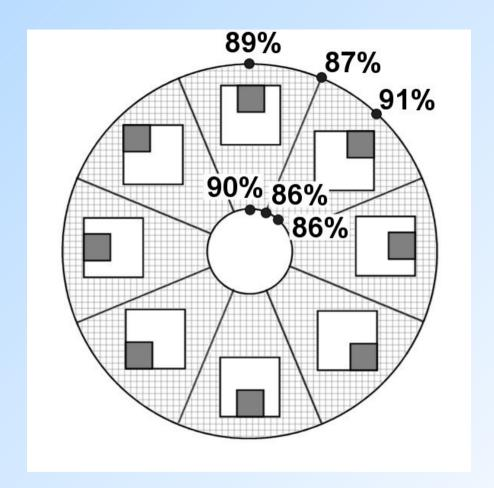


→ Take this asymmetry into account when designing the light collection system.

## Light collection: efficiency



Design with a single light guide type



Design with a two light guide types

## Summary and plan

- Module was constructed using 8x8 array of MPPCs (SMD package) and light guide array
- Proximity focusing RICH with 1cm aerogel radiator (n=1.03) and module was successfully tested in the pion test beam at CERN
- The number of detected photons per ring is about half of the expected number obtained using manufacturers PDE
- Efficiency increase with light guides ~ 2.3 (area ratio ~5.5)

#### Plan:

- Use waveform sampling electronics
- Improve LG production
- Tests in 1.5T magnetic fielg
- Check the radiation damage