



Prospects of SuperKEKB and Belle-II

Peter Križan

University of Ljubljana and J. Stefan Institute

ECFA Plenary Meeting, CERN, Nov 26-27, 2009



University of Ljubljana

"Jožef Stefan" Institute





Contents

- Physics case for a Super B factory
- Accellerator upgrade → SuperKEKB
- Detector upgrade → Belle-II
- Summary



B factory physics program

B factory main task: measure CP violation in the system of B mesons

specifically: various measurements of complex elements of Cabbibo-Kobayashi-Maskawa matrix

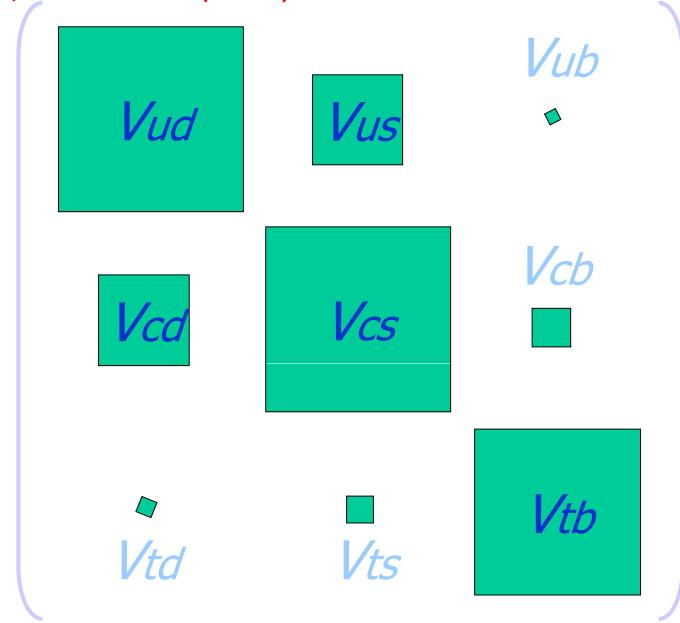
CKM matrix is unitary

deviations could signal processes not included in SM

$$\begin{bmatrix} \mathbf{V}_{ud} & \mathbf{V}_{us} & \mathbf{V}_{ub} \\ \mathbf{V}_{cd} & \mathbf{V}_{cs} & \mathbf{V}_{cb} \\ \mathbf{V}_{td} & \mathbf{V}_{ts} & \mathbf{V}_{tb} \end{bmatrix} = \begin{bmatrix} 1 - \frac{\lambda^2}{2} & \lambda & A\lambda^3(\overline{\rho} - i\overline{\eta}) \\ -\lambda & 1 - \frac{\lambda^2}{2} & A\lambda^2 \\ A\lambda^3(1 - \overline{\rho} - i\overline{\eta}) & -A\lambda^2 & 1 \end{bmatrix}$$

CKM: almost a diagonal matrix, but not completely

CKM: almost real, but not completely!



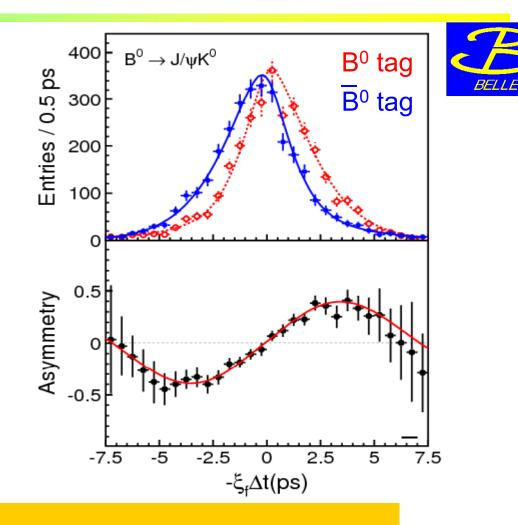


CP violation in the B system

CP violation in B system: from the discovery (2001) to a precision measurement (2006)

 $\sin 2\phi_1 = \sin 2\beta$ from b \rightarrow ccs

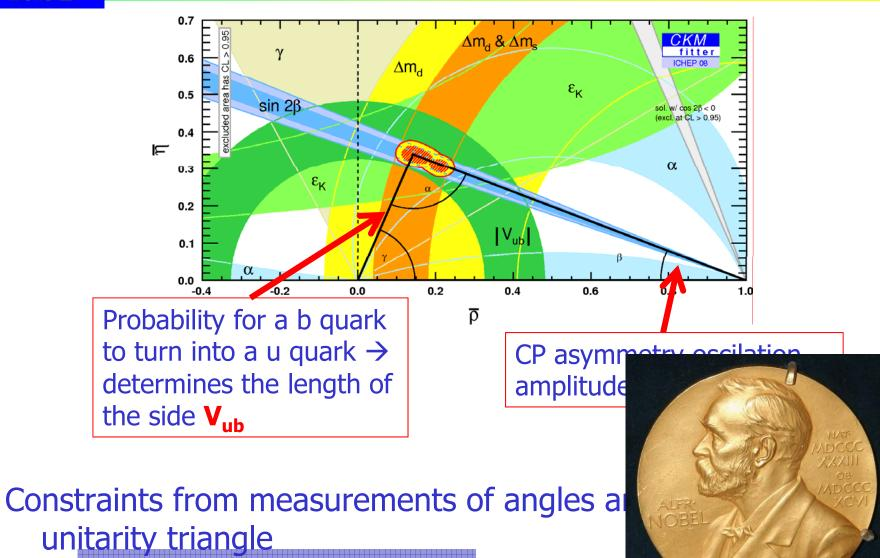
535 M BB pairs



 $\sin 2\phi_1 = 0.642 \pm 0.031 \text{ (stat)} \pm 0.017 \text{ (syst)}$



All measurements combined...



→ Remark

Nobel prize 2008





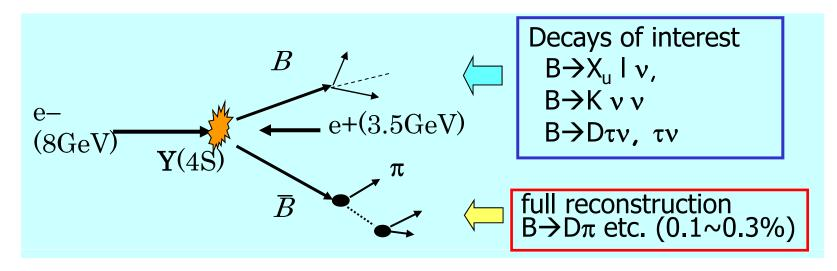
B factories: a success story

- Measurements of CKM matrix elements and angles of the unitarity triangle
- Observation of direct CP violation in B decays
- Measurements of rare decay modes (e.g., $B \rightarrow \tau \nu$, $D \tau \nu$) by fully reconstructing the other B meson
- Observation of D mixing
- CP violation in b→s transitions: probe for new sources if CPV
- Forward-backward asymmetry (A_{FB}) in b→sl+l⁻ has become a powerfull tool to search for physics beyond SM.
- Observation of new hadrons



Full Reconstruction Method

- Fully reconstruct one of the B's to
 - Tag B flavor/charge
 - Determine B momentum
 - Exclude decay products of one B from further analysis

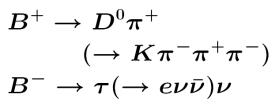


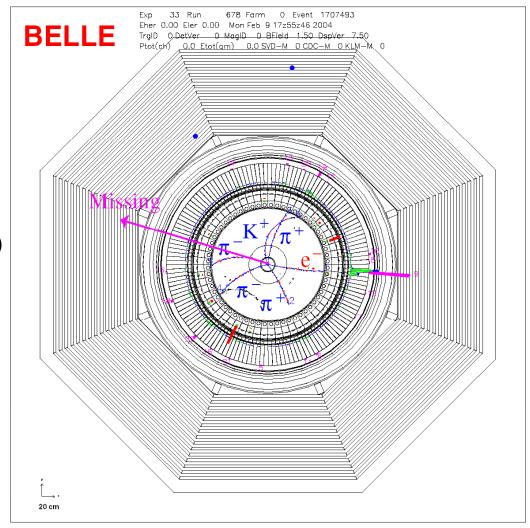
→ Offline B meson beam!

Powerful tool for B decays with neutrinos



Event candidate $B^- \rightarrow \tau^- \nu_{\tau}$



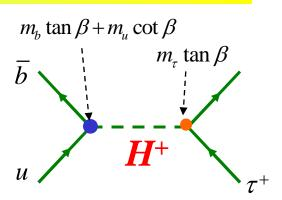


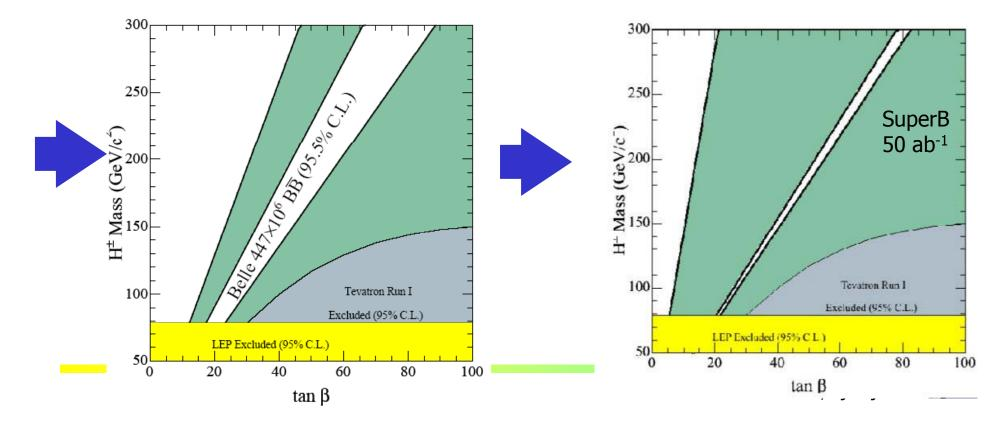


Charged Higgs limits from $B^- \rightarrow \tau^- \nu_{\tau}$

$$r_{H} = \frac{BF(B \to \tau \nu)}{BF(B \to \tau \nu)_{SM}} = \left(1 - \frac{m_{B}^{2}}{m_{H}^{2}} \tan^{2} \beta\right)^{2}$$

 \rightarrow limit on charged Higgs mass vs. tan β

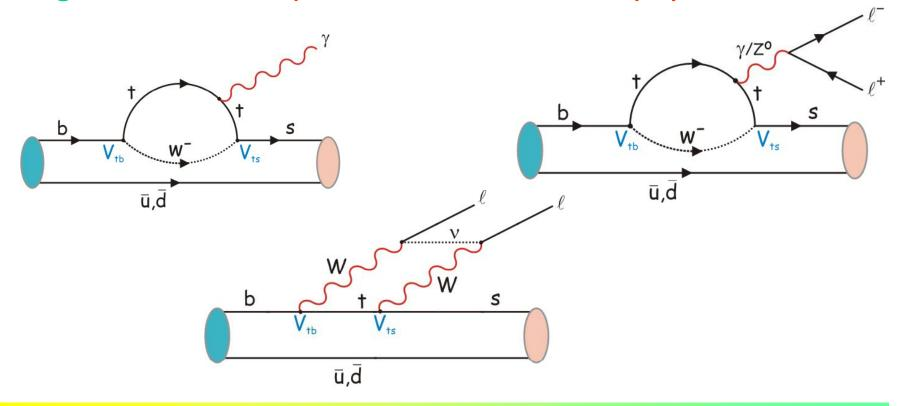






Why FCNC decays?

Flavour changing neutral current (FCNC) processes (like $b \rightarrow s$, $b \rightarrow d$) are fobidden at the tree level in the Standard Model. Proceed only at low rate via higher-order loop diagrams. Ideal place to search for new physics.

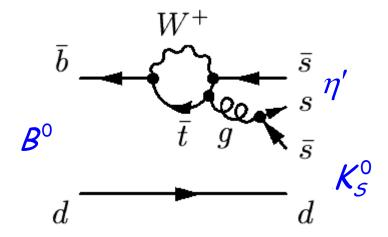




How can New Physics contribute to $b \rightarrow s$?

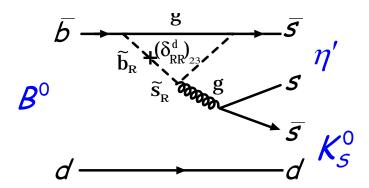
For example in the process:

$$B^0 \rightarrow \eta' K^0$$



Ordinary penguin diagram with a t quark in the loop

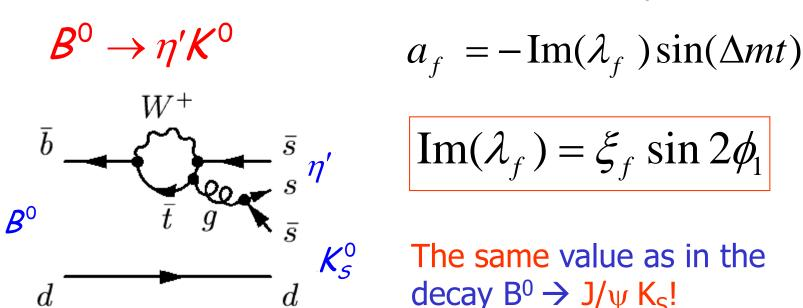
Diagram with supersymmetric particles





Searching for new physics phases in CP violation measurements in b→s decays

Prediction in SM: CP violation parameter

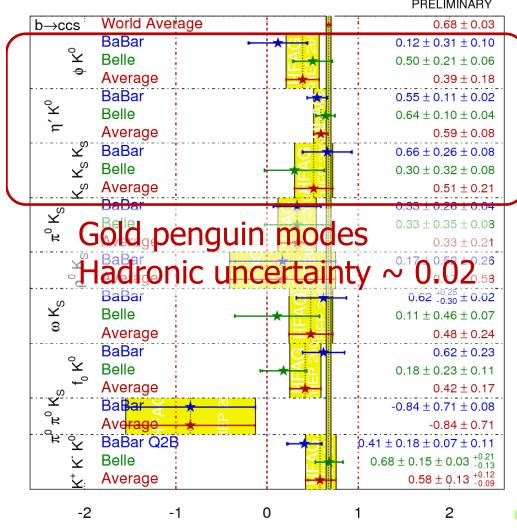


This is only true if there are no other particles in the loop! In general the parameter can assume a different value $\sin 2\phi_1^{\text{eff}}$



Search for NP: b→sqq





ICHEP08

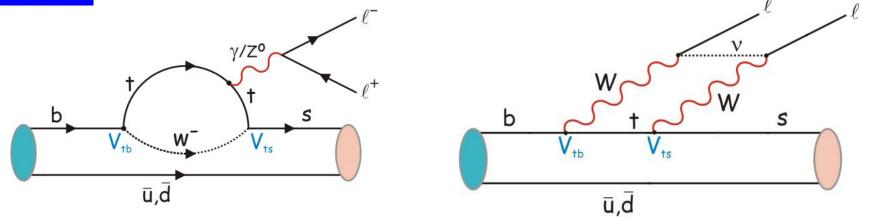
BaBar Belle Naïve average



Need much more data to clarify the issue



Another FCNC decay: $B \rightarrow K^* I^+ I^-$



b \rightarrow s l⁺l⁻ was first measured in B \rightarrow K l⁺l⁻ by Belle (2001).

Important for further searches for the physics beyond SM

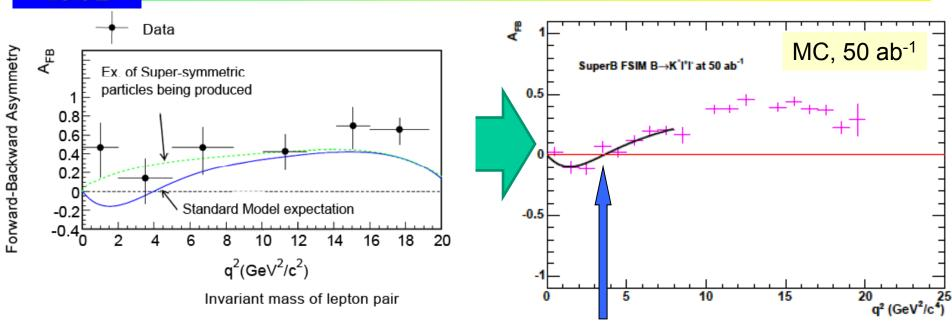
Particularly sensitive: backward-forward asymmetry in K* I+I

$$A_{FB} \propto \Re \left[C_{10}^* (sC_9^{eff}(s) + r(s)C_7) \right]$$

 C_i : Wilson coefficients, abs. value of C_7 from $b \rightarrow s\gamma$ s=lepton pair mass squared



$A_{FB}(B \rightarrow K^* I^+ I^-)[q^2]$ at a Super B Factory



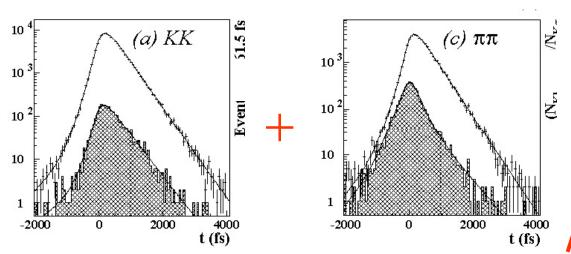
▶ Zero-crossing q^2 for A_{FB} will be determined with a 5% error with 50ab⁻¹.

Strong competition from LHCb and ATLAS/CMS



D^o mixing in K+K-, π + π -

Decay time distributions for KK, $\pi\pi$, K π



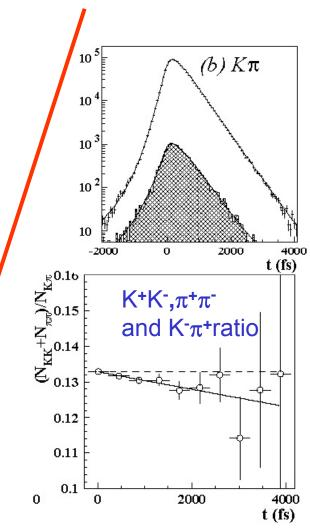
Difference of lifetimes visually observable

in the ratio of the distributions >

Real fit:

$$y_{CP} = (1.31 \pm 0.32 \pm 0.25) \%$$

An observation of CP violations would be a clear sign of new physics

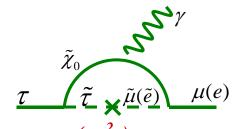


Peter Križan, Ljubljana

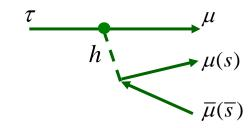


LFV and New Physics





$$\tau \rightarrow 3I, I\eta$$



bljana

- SUSY + Seasaw $(m_{\tilde{l}}^2)_{23(13)}$
- Large LFV $Br(\tau \rightarrow \mu \gamma) = O(10^{-7})$
- Neutral Higgs mediated decay.
- Important when Msusy >> EW scale. $Br(\tau \rightarrow 3\mu) =$

$$Br(\tau \to \mu \gamma) \equiv 10^{-6} \times \left(\frac{\left(m_{\tilde{L}}^{2}\right)_{32}}{\overline{m}_{\tilde{L}}^{2}}\right) \left(\frac{1 TeV}{m_{SUSY}}\right)^{4} \tan^{2} \beta \qquad 4 \times 10^{-7} \times \left(\frac{\left(m_{\tilde{L}}^{2}\right)_{32}}{\overline{m}_{\tilde{L}}^{2}}\right) \left(\frac{\tan \beta}{60}\right)^{6} \left(\frac{100 GeV}{m_{A}}\right)^{4}$$

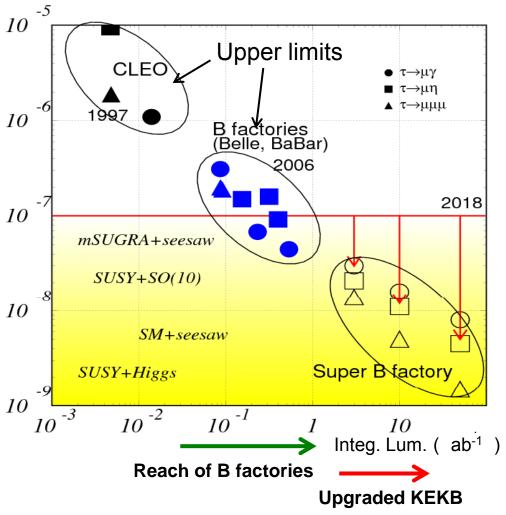
$$4 \times 10^{-7} \times \left(\frac{\left(m_{\tilde{L}}^2\right)_{32}}{\overline{m}_{\tilde{L}}^2}\right) \left(\frac{\tan \beta}{60}\right)^6 \left(\frac{100 GeV}{m_A}\right)^6$$

model	Br($\tau \rightarrow \mu \gamma$)	$Br(\tau \rightarrow III)$	
mSUGRA+seesaw		10 ⁻⁹	
SUSY+SO(10)	10 ⁻⁸	10 ⁻¹⁰	
SM+seesaw	10 -9	10 ⁻¹⁰	
Non-Universal Z'	10 -9	10-8	
SUSY+Higgs	10 ⁻¹⁰	10 ⁻⁷	

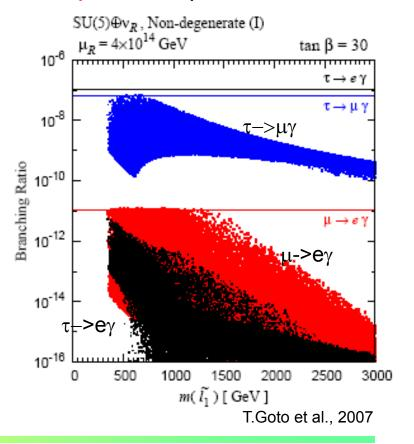


Precision measurements of τ decays

LF violating τ decay?



Theoretical predictions compared to present experimental limits





Physics at a Super B Factory

- There is a good chance to see new phenomena;
 - CPV in B decays from the new physics (non KM).
 - Lepton flavor violations in τ decays.
- They will help to diagnose (if found) or constraint (if not found) new physics models.
- Even in the worst case scenario (such as MFV), $B \rightarrow \tau \nu$, $D\tau \nu$ can probe the charged Higgs in large tan β region.
- Physics motivation is independent of LHC.
 - If LHC finds NP, precision flavour physics is compulsory.
 - If LHC finds no NP, high statistics B/τ decays would be a unique way to search for the TeV scale physics.



Super B Factory Motivation 2

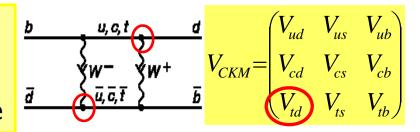
- There are many more topics: CPV in charm, new hadrons, ...
- Lessons from history: the top quark

Physics of top quark

First estimate of mass: BB mixing → ARGUS

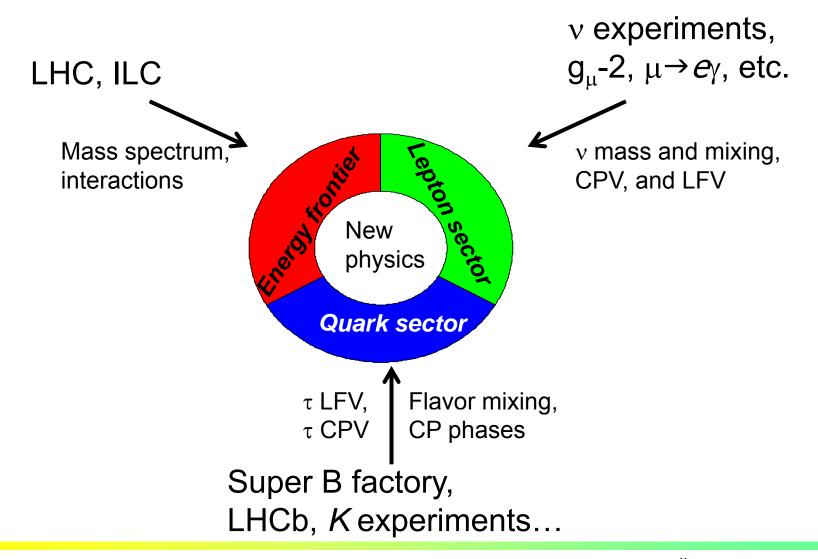
Direct production, Mass, width etc. → CDF/D0

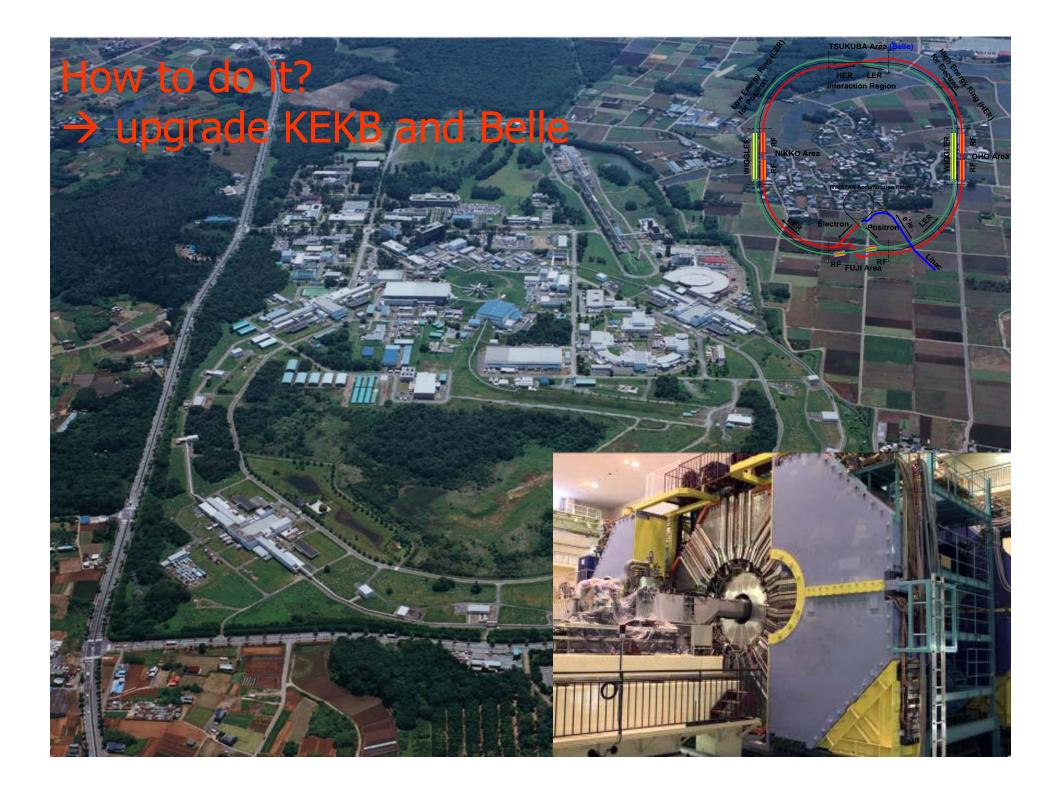
Off-diagonal couplings, phase → BaBar/Belle





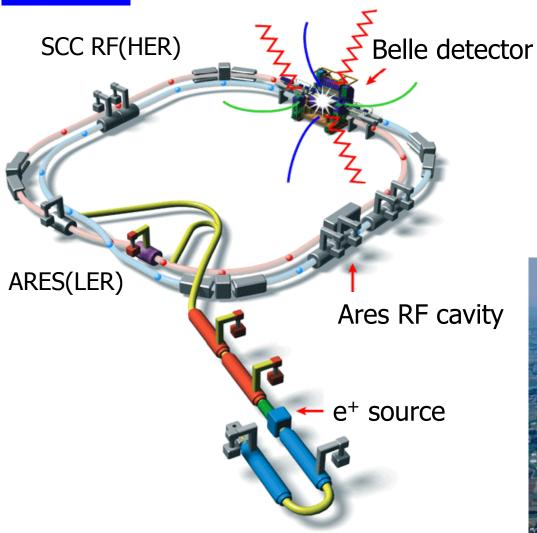
Super B factory: an important part of a broad unbiased approach to New Physics







The KEKB Collider & Belle Detector



- e⁻ (8 GeV) on e⁺(3.5 GeV)
 - √s ≈ m_{Y(4S)}
 - Lorentz boost: $\beta \gamma = 0.425$
- 22 mrad crossing angle
- Operating since 1999

Peak luminosity (WR!): 2. 1 x 10³⁴ cm⁻²s⁻¹



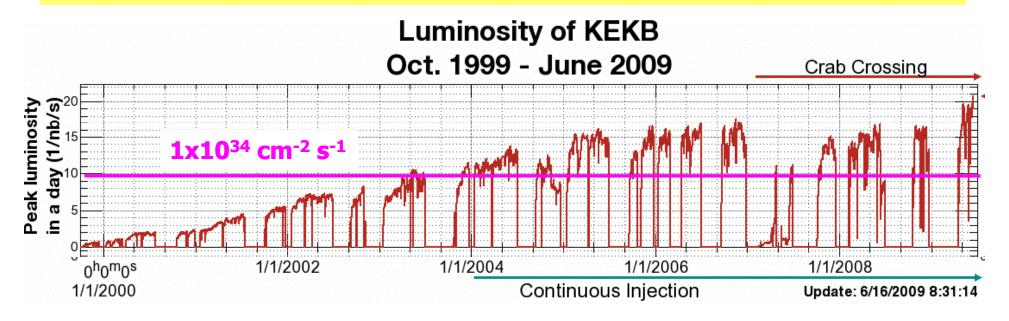
Peter Križan, Ljubljana



The KEKB Performance

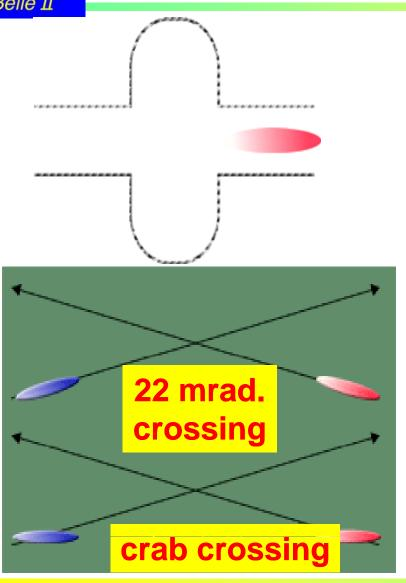
Luminosity Records:

- Peak L = 2.1×10^{34} cm⁻² s⁻¹ (2x the design value)
- Daily $\int Ldt = 1.5 \text{ fb}^{-1}$ (2.5 x the design value)
- Total \int Ldt ~ 950 fb⁻¹ (as of July 2009)





The latest improvements in KEKB performance: crab cavity



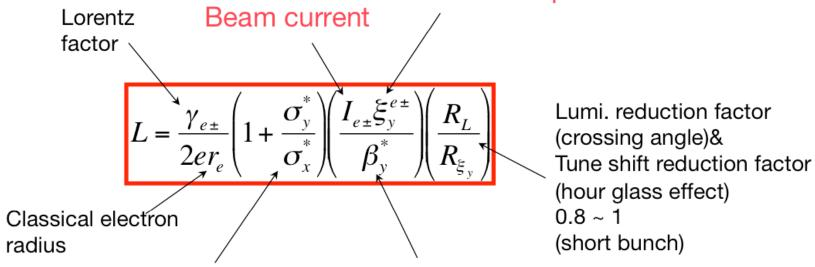
Installed in the KEKB tunnel (February 2007)





Strategies for Increasing Luminosity





Beam size ratio@IP 1 ~ 2 % (flat beam)

Vertical beta function@IP

High-Current Coption

- (1) Smaller β_y^*
- ➤ (2) Increase beam currents
 - (3) Increase ξ_y



Nano-Beam Option

Accelerator upgrade strategy

Why did we give up the "high current scheme"?

- To achive the required luminosity, we had to assume a beam-beam parameter of 0.3 while with Belle we achieved 0.09
- Bunch length could not be reduced to 3mm because of the coherent synchrotron radiation.
- No solution was found for IR design to realize $\beta_x^*=20$ cm.
- Higher operating costs.
- →Adopted the "Nano-beam scheme" as proposed by P. Raimondi and the SuperB group → design is on-going no showstopper up to now.

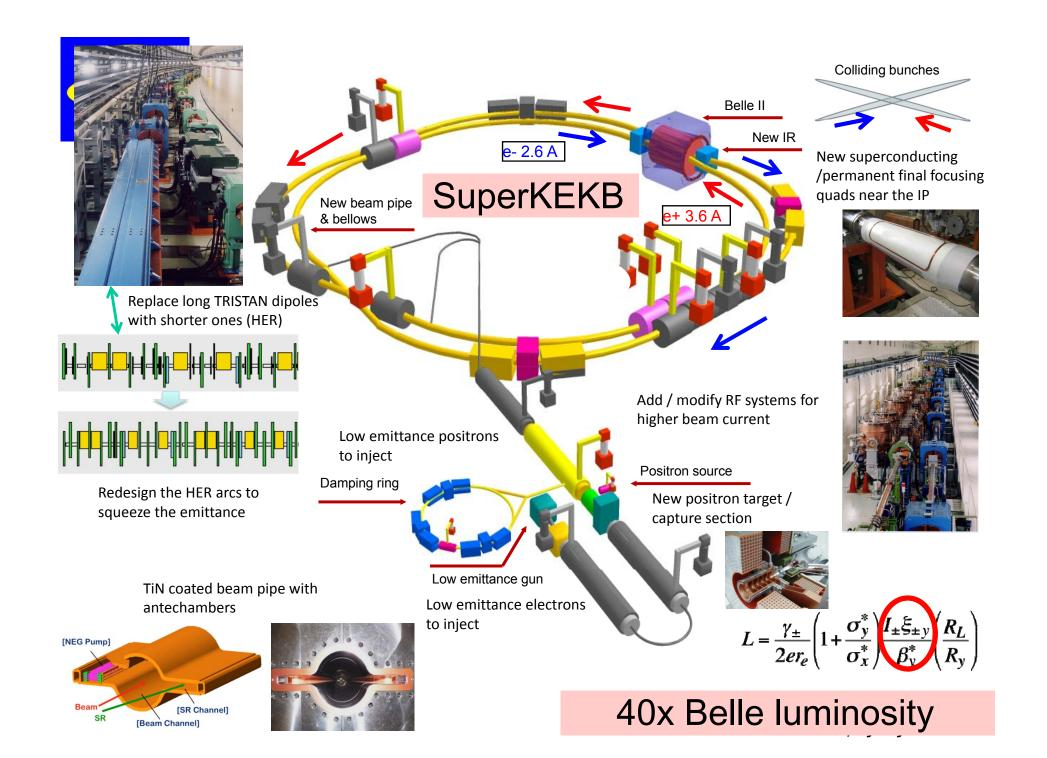
To achieve a luminosity of 8.0x10³⁵cm⁻²s⁻¹ (x40 of peak KEKB value),

- Beam current $1.7/1.4 \rightarrow 3.6/2.6 \text{ A (x2)}$
- Beam-beam parameter $0.09 \rightarrow 0.09$ (x1)
- Small beta function at IP (x 1/20): horiz.: $1200 \rightarrow 32/25$ mm / vert.: $5.9 \rightarrow 0.27/0.42$ mm; beam size 100μ m(H) x 2μ m(V) $\rightarrow 10\mu$ m(H) x 59nm(V)
- Crab waist is considered as an option



Design parameters

KEKB Design	KEKB Achieved : with crab	SuperKEKB High-Current	SuperKEKB Nano-Beam	
3.5/8.0	3.5/8.0	3.5/8.0	4.0/7.0	
100/100	120/120	20/20	3.2/2.5	
10/10	5.9/5.9	3/6	0.27/0.42	
18/18	18/24	24/18	3.2/1.7	
1.9	0.94	0.85/0.73	0.059	
0.052	0.129/0.090	0.3/0.51	0.09/0.09	
4	~ 6	5/3	6/5	
2.6/1.1	1.64/1.19	9.4/4.1	3.6/2.6	
5000	1584	5000	2500	
1	2.11	53	80	
	Design 3.5/8.0 100/100 10/10 18/18 1.9 0.052 4 2.6/1.1 5000	Design : with crab 3.5/8.0 3.5/8.0 100/100 120/120 10/10 5.9/5.9 18/18 18/24 1.9 0.94 0.052 0.129/0.090 4 ~ 6 2.6/1.1 1.64/1.19 5000 1584	Design : with crab High-Current 3.5/8.0 3.5/8.0 3.5/8.0 100/100 120/120 20/20 10/10 5.9/5.9 3/6 18/18 18/24 24/18 1.9 0.94 0.85/0.73 0.052 0.129/0.090 0.3/0.51 4 ~6 5/3 2.6/1.1 1.64/1.19 9.4/4.1 5000 1584 5000	






Beam duct for SuperKEKB

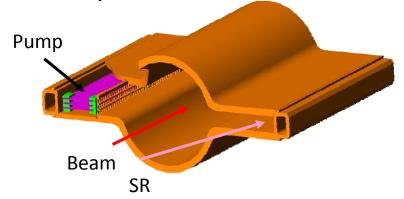
Copper beam duct with ante-chambers

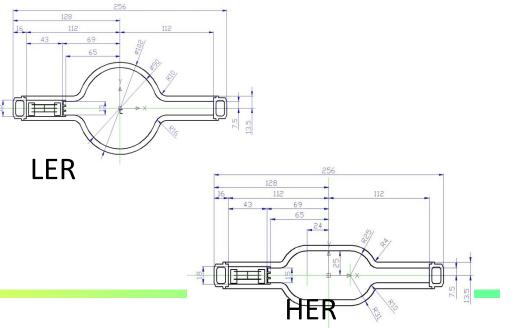
Copper is required to withstand intense SR power

Features (compared to simple pipe):

- Low SR power density
- ◆ Less photoelectrons in beam pipe
- ◆ Low beam impedance

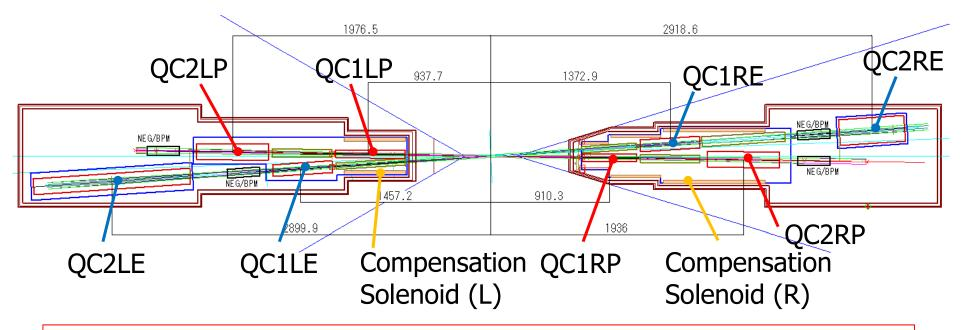








IR Superconducting Magnets



IR Superconducting magnets: main quads(8), corrector solenoids(2), corrector coils(43)

Preliminary! Under optimisation



Accelerator design → detector design

- For the nano-beam option
 - → There are two final-Q magnets in both L / R sides
- 7x4GeV beam energies

To solve the problem of dynamic aperture.

- <u>Crossing angle becomes 83 mrad</u>
 to put the final-Q magnets closer to the IP
- The QCS chamber radius is 1cm
 - → to avoid the resonant cavity structure
 →IP beam-pipe radius should be 1cm

Detector backgrounds are under study – depend on the new machine parameters. Different in the nano-beam option than for the high current version



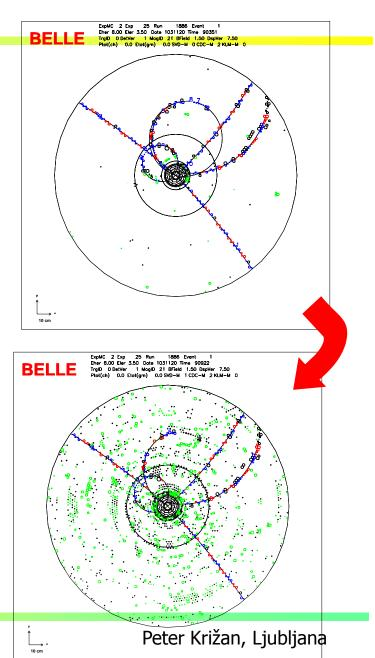
Requirements for the Belle II detector

Critical issues at L= 8 x 10³⁵/cm²/sec

- ▶ Higher background (×20)
 - radiation damage and occupancy
 - fake hits and pile-up noise in the EM
- ► Higher event rate (×10)
 - higher rate trigger, DAQ and computing
- Require special features
 - low p μ identification ← s $\mu\mu$ recon. eff.
 - hermeticity ← v "reconstruction"

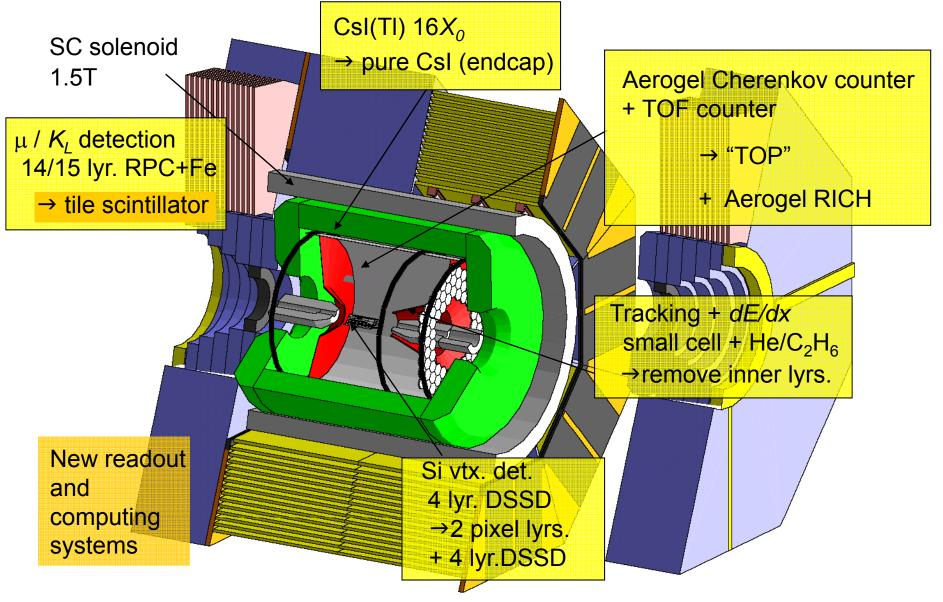
Possible solution:

- ▶ Replace inner layers of the vertex detector with a pixel detector.
- ▶ Replace inner part of the central tracker with a silicon strip detector.
- ▶ Better particle identification device
- ▶ Replace endcap calorimeter crystals
- ▶ Faster readout electronics and computing system.



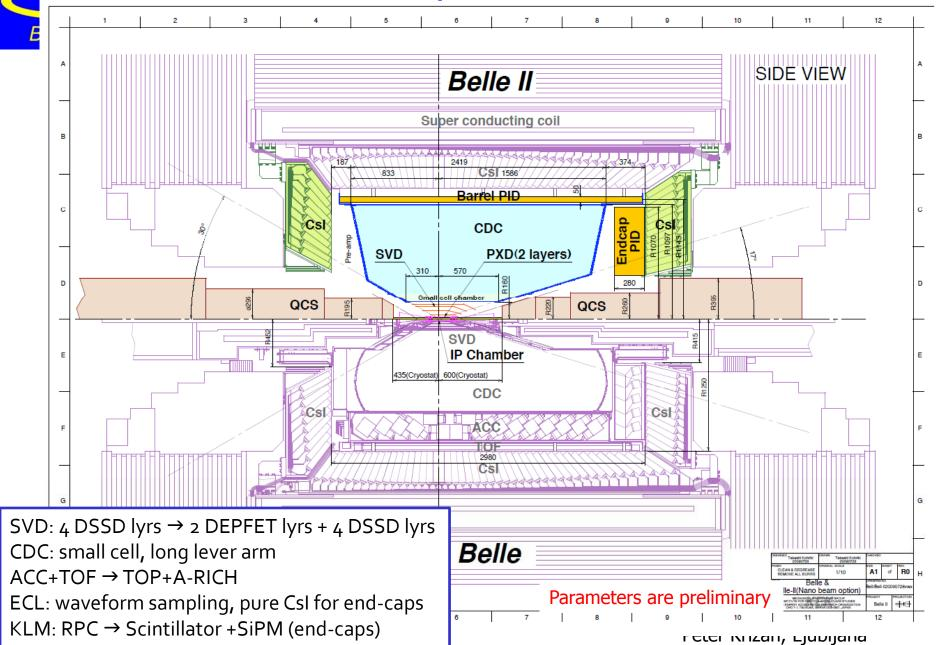


Belle Upgrade for Super-B



R

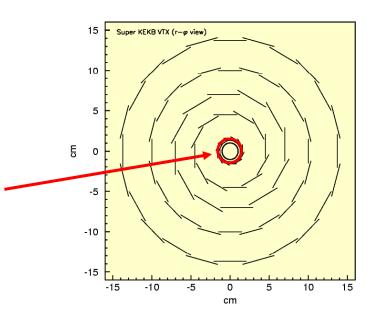
Belle II in comparison with Belle



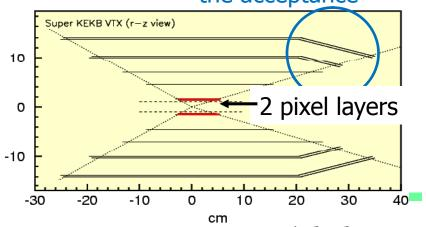


Vertex detector upgrade: PXD+SVD

- Configuration: 4 layers → 6 layers (outer radius = 8cm→14cm)
 - More robust tracking
 - Higher Ks vertex reconstr. efficiency
- Inner radius: 1.5cm → 1.3cm
 - Better vertex resolution
- Sensors of the two innermost layers L1+L2: DEPFET Pixel sensors →PXD
- Layers 3-6: normal double sided Si detector (DSSD) →SVD
- Strip readout chip: VA1TA → APV25
 - Reduction of occupancy coming from beam background.
 - Pipeline readout to reduce dead time.



Slanted layers to keep the acceptance





Vertex Detector

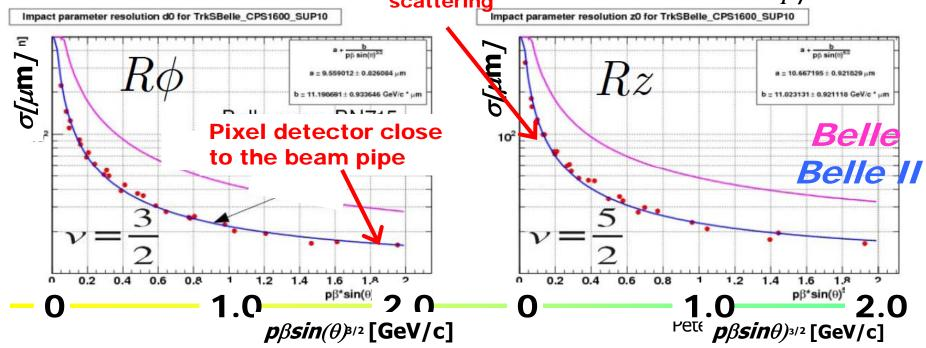


Beam Pipe DEPFET	r = 1cm
Layer 1	r = 1.3cm
Layer 2	r = 2.2cm
DSSD	
Layer 3	r = 3.8cm
Layer 4	r = 8.0cm
Layer 5	r = 11.5cm
Layer 6	r = 14.0cm

Significant improvement in IP resolution!

Less Coulomb scattering

 $\sigma = a + \frac{b}{p\beta \sin^{\nu} \theta}$





Current system

Belle-II

- Barrel: TOF + ACC
- End cap: ACC

(ACC: Threshold type Aerogel Cherenkov Counter)

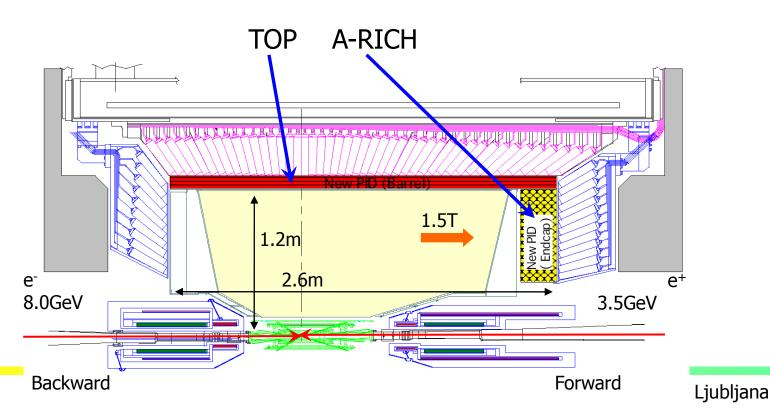


■ End cap: <u>Aerogel RICH</u>

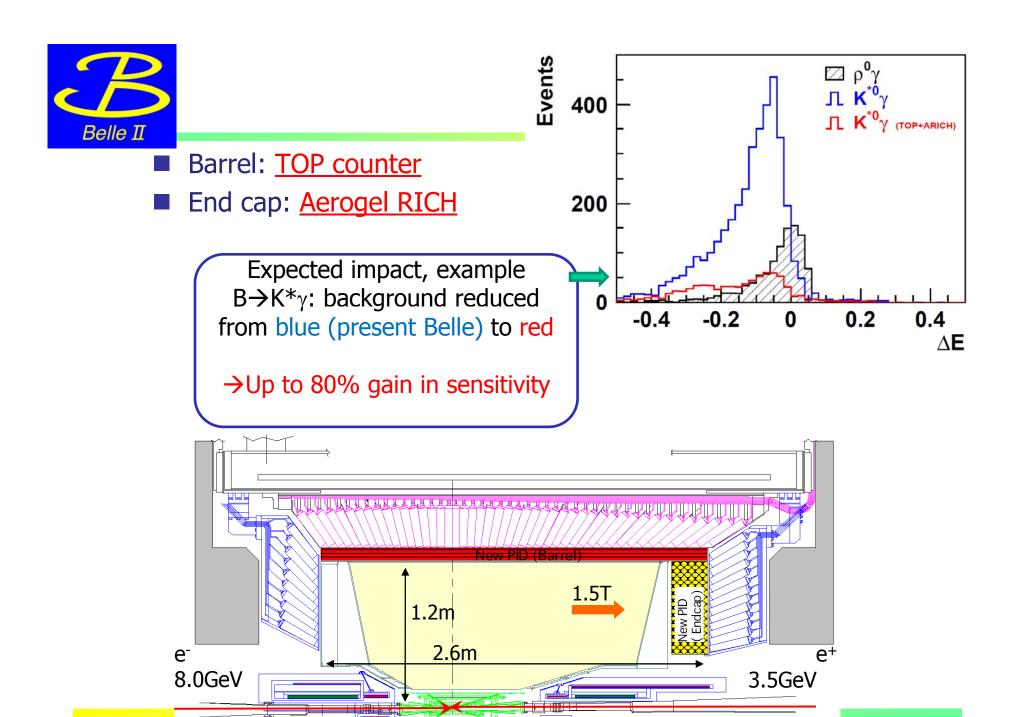
(TOP: Time-of-Propagation)

3σ K/pi separation

4σK/pi separation up to 4GeV



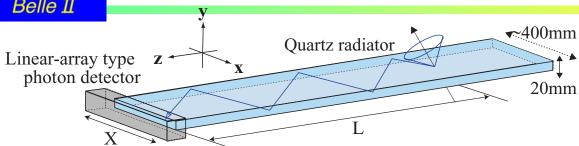
Upgrade



Ljubljana

Belle II

Barrel PID: Time of propagation (TOP) counter

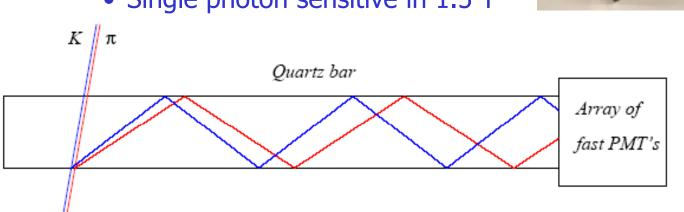


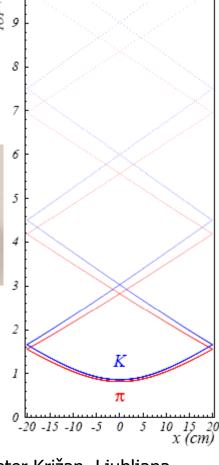


Cherenkov ring imaging with precise time measurement.

 Reconstruct angle from two coordinates and the time of propagation of the photon

- Quartz radiator (2cm)
- Photon detector (MCP-PMT)
 - Good time resolution < ~ 40 ps
 - Single photon sensitive in 1.5 T

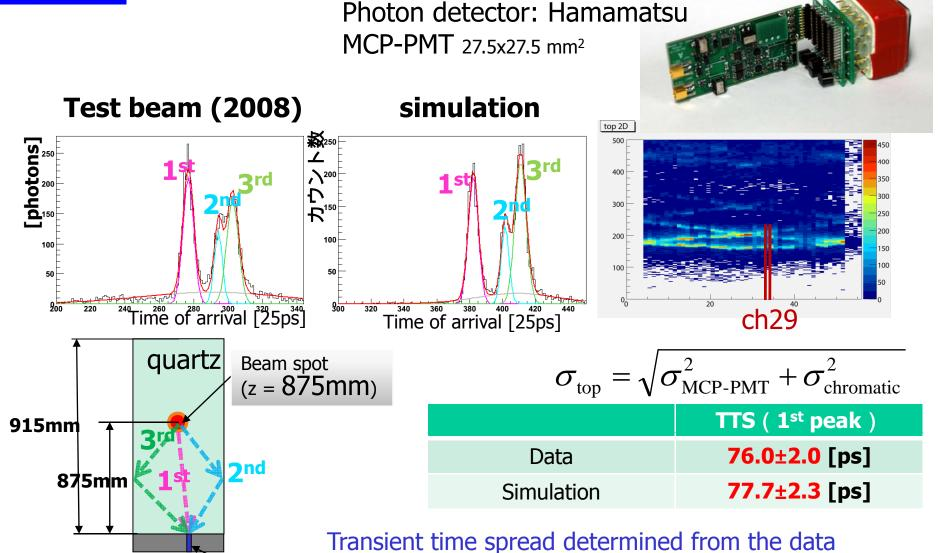




Peter Križan, Ljubljana



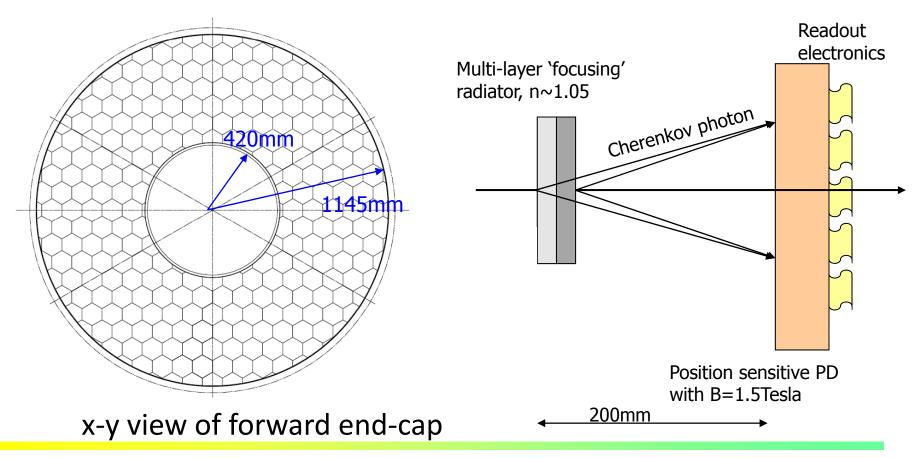
TOP test beam performance: proof-of-principle

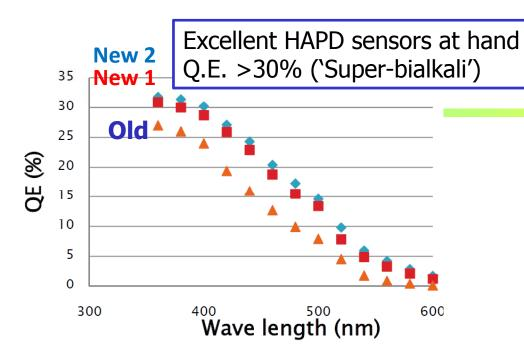





End-cap PID

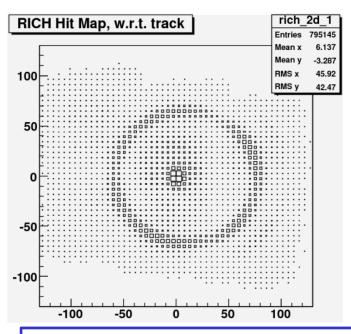
Proximity focusing RICH with silica aerogel as Cherenkov radiator in a 'focusing' configuration








Proximity focusing RICH: Beam test performance

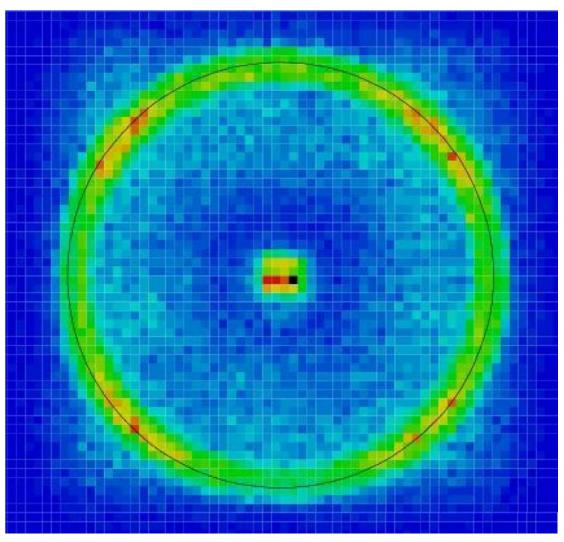


Number of photons / track = 14.3 Resolution / photon = 15.2 mrad Resolution / track = 4.0 mrad





Cherenkov ring with SiPMs



First successful use of SiPMs as single photon detectors in a RICH counter!

NIM A594 (2008) 13



Calorimeter (ECL) Upgrade

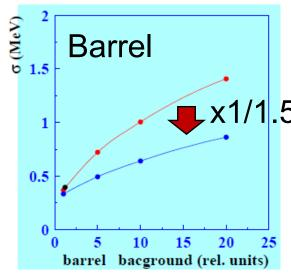
- Increase of dark current due to neutron flux
- Fake clusters & pile-up noise

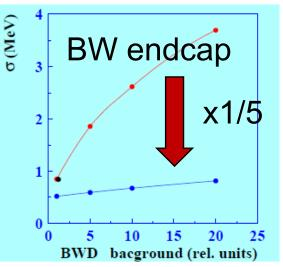


- Barrel:0.5μs shaping + 2MHz w.f. sampling.
- Endcap: rad. hard crystals with short decay time (e.g. pure CsI) + photopentodes 30ns shaping + 43MHz w.f. sampling



Pure CsI & photopentodes





Peter Križan, Ljubljana

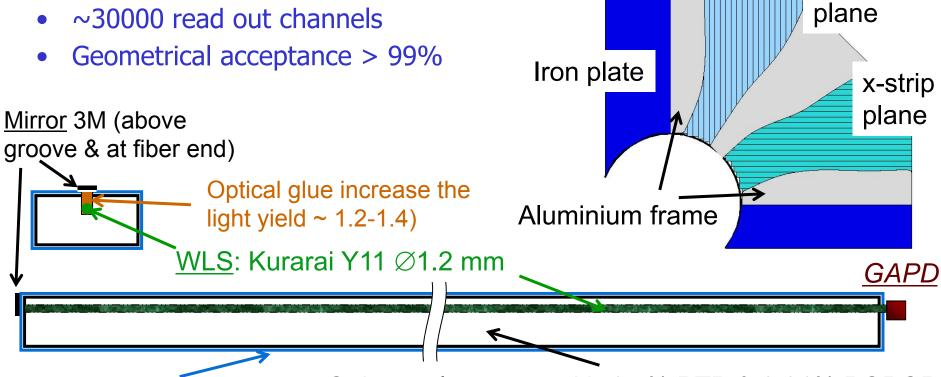


KLM upgrade in the endcaps

y-strip

Scintillator-based KLM (endcap)

- Two independent (x and y) layers in one superlayer made of orthogonal strips with WLS read out
- Photo-detector = avalanche photodiode in Geiger mode (SiPM)
- ~120 strips in one 90° sector $(\max L=280cm, w=25mm)$
- ~30000 read out channels



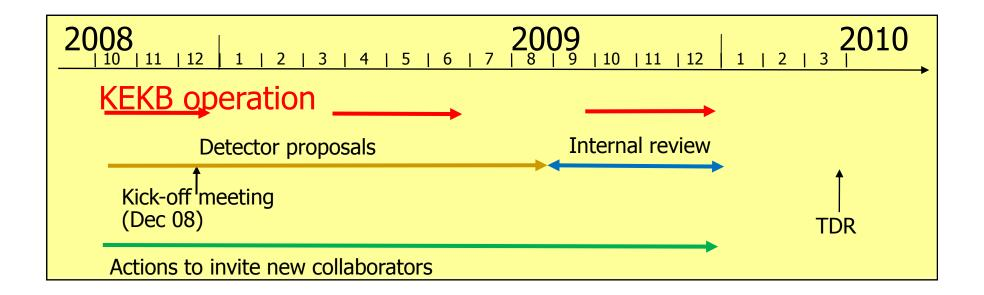
Diffusion reflector (TiO₂) Strips: polystyrene with 1.5% PTP & 0.01% POPOP



Project timetable

Near-term plan

- Detector proposals (by Dec. 2009)
- Decisions on technology choices (Barrel PID configuration/photon detector, ECL endcap crystalls and photosensors)
- TDR by March 2010



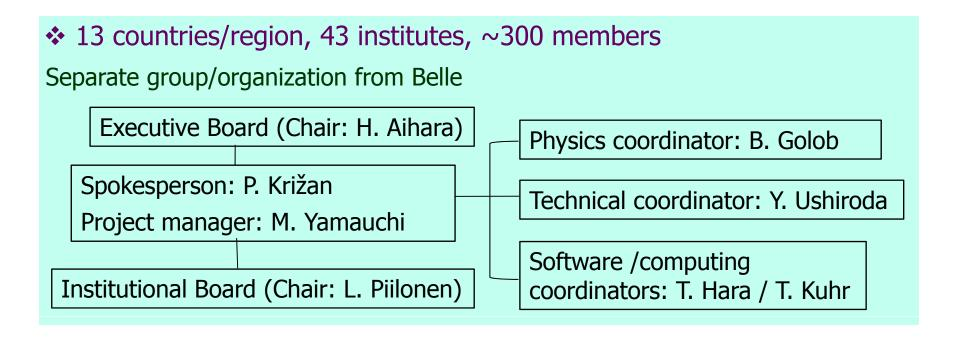


Belle-II Collaboration

2004.06: LoI for SuperKEKB

2008.01: KEK Roadmap → identified as high priority project at KEK

2008.12: New collaboration (Belle-II) officially formed



2009.11: 4th Open Collaboration Meeting





European groups of Belle-II

- Austria: HEPHY (Vienna)
- Czech republic: Charles University in Prague
- •Germany: U. Bonn, KIT Karlsruhe, MPI Munich, U. Giessen
- Poland: INP Krakow
- •Russia: ITEP (Moscow), BINP (Novosibirsk),
- •Slovenia: J. Stefan Institute, U. Ljubljana, U. Maribor, U. Nova Gorica

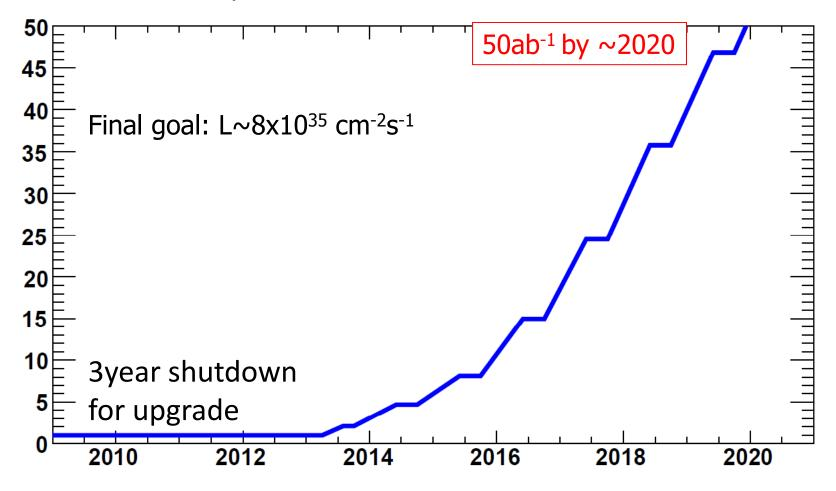
Sizeable fraction of the collaboration: in total 100 collaborators out of 287!



Project plans

Long term plan:

- •3 year shut-down for upgrade of the accelerator and detector
- •Start machine operation in 2013





Project status

- SuperKEKB and Belle-II are priorities of KEK
- The Japanese government has allocated 32 oku-yen (32 M\$) for upgrade R&D in FY 2009, as a part of its economic stimulus package. This is considered as a very important sign in Japan.
- KEK has submitted to the Ministry of education, science, and technology (MEXT) a budget request for FY 2010 and beyond for 350 M\$ for the construction of SuperKEKB. MEXT submitted a request for the upgrade budget to the Ministry of finance.
- Japanese government is currently reviewing all major projects. The decision is expected by the end of this year.
- Several non-Japanese funding agencies have already allocated sizable funds for the upgrade.



Summary

- B factories have proven to be an excellent tool for flavour physics, with reliable long term operation, constant improvement of the performance.
- Major upgrade at KEK in 2010-13 → Super B factory, L x40
- Essentially a new project, all components have to be replaced, options to be frozen in the next few months
- The project has a strong European participation (about 1/3!)
- A physics reach update is being prepared to be made public soon
- Expect a new, exciting era of discoveries, complementary to LHC