ZS2 Series

Housing (Single or Dual Row) and Crimp Contacts

Specifications

Contact Resistance: $30m\Omega$ max. at 100mA DC Insulation Resistance: $1,000M\Omega$ min at 500 V

Current Rating: 1.0A

Operating Temperature Range: -55°C to +105°C

Materials and Finish

Housing: UL 94V-0 listed
Terminals: Phosphor bronze
Contact Plating: Full gold plated

Features

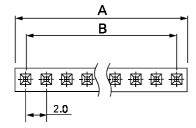
⇒ Pin count from 2 to 80

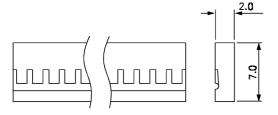
Part Number (Details) ZS2 - ** - ** Series No. HS = Single Row HD = Dual Row T = Terminal No. of Contact Pins

Applicable Dimensions (Reference Only)

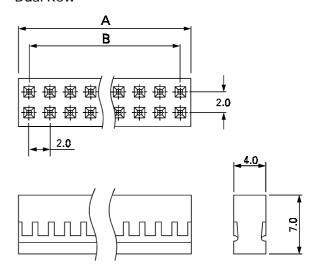
Outline Connector Dimensions

Single Row





Dual Row



Dimensional Information

Part Number	Dim. A	Dim. B
ZS2-HS-** (Single Row)	No. of contacts x 2.00 mm	(No. of contacts -1) x 2.00 mm
ZS2-HD-** (Dual Row)	(No. of contacts/2) x 2.00 mm	(No. of contacts/2 –1) x 2.00 mm

Crimp Contacts for 26 to 30 AWG Wire

